UNIVERSITY OF MUMBAI



Bachelor of Engineering in

Information Technology

Third Year with Effect from AY 2021-22

(REV-2019 'C' Scheme) from Academic Year 2019 – 20

Under

FACULTY OF SCIENCE & TECHNOLOGY

(As per AICTE guidelines with effect from the academic year 2019–2020)

Preamble

To meet the challenge of ensuring excellence in engineering education, the issue of quality needs to be addressed, debated and taken forward in a systematic manner. Accreditation is the principal means of quality assurance in higher education. The major emphasis of accreditation process is to measure the outcomes of the program that is being accredited. In line with this Faculty of Science and Technology (in particular Engineering)of University of Mumbai has taken a lead in incorporating philosophy of outcome based education in the process of curriculum development.

Faculty resolved that course objectives and course outcomes are to be clearly defined for each course, so that all faculty members in affiliated institutes understand the depth and approach of course to be taught, which will enhance learner's learning process. Choice based Credit and grading system enables a much-required shift in focus from teacher-centric to learner-centric education since the workload estimated is based on the investment of time in learning and not in teaching. It also focuses on continuous evaluation which will enhance the quality of education. Credit assignment for courses is based on 15 weeks teaching learning process, however content of courses is to be taught in 13 weeks and remaining 2 weeks to be utilized for revision, guest lectures, coverage of content beyond syllabus etc.

There was a concern that the earlier revised curriculum more focused on providing information and knowledge across various domains of the said program, which led to heavily loading of students in terms of direct contact hours. In this regard, faculty of science and technology resolved that to minimize the burden of contact hours, total credits of entire program will be of 170, wherein focus is not only on providing knowledge but also on building skills, attitude and self learning. Therefore in the present curriculum skill based laboratories and mini projects are made mandatory across all disciplines of engineering in second and third year of programs, which will definitely facilitate self learning of students. The overall credits and approach of curriculum proposed in the present revision is in line with AICTE model curriculum.

The present curriculum will be implemented for Second Year of Engineering from the academic year 2020-21. Subsequently this will be carried forward for Third Year and Final Year Engineering in the academic years 2021-22, 2022-23, respectively.

Dr. S. K. Ukarande Associate Dean Faculty of Science and Technology University of Mumbai Dr. Anuradha Muzumdar Dean Faculty of Science and Technology University of Mumbai

Incorporation and Implementation of Online Contents from NPTEL/ Swayam Platform

The curriculum revision is mainly focused on knowledge component, skill based activities and project based activities. Self learning opportunities are provided to learners. In the revision process this time in particular Revised syllabus of 'C' scheme wherever possible additional resource links of platforms such as NPTEL, Swayam are appropriately provided. In an earlier revision of curriculum in the year 2012 and 2016 in Revised scheme 'A' and 'B' respectively, efforts were made to use online contents more appropriately as additional learning materials to enhance learning of students.

In the current revision based on the recommendation of AICTE model curriculum overall credits are reduced to 171, to provide opportunity of self learning to learner. Learners are now getting sufficient time for self learning either through online courses or additional projects for enhancing their knowledge and skill sets.

The Principals/ HoD's/ Faculties of all the institute are required to motivate and encourage learners to use additional online resources available on platforms such as NPTEL/ Swayam. Learners can be advised to take up online courses, on successful completion they are required to submit certification for the same. This will definitely help learners to facilitate their enhanced learning based on their interest.

Dr. S. K. Ukarande Associate Dean Faculty of Science and Technology University of Mumbai Dr Anuradha Muzumdar Dean Faculty of Science and Technology University of Mumbai

Preface By Board of Studies Team

It is our honor and a privilege to present the Rev-2019 'C' scheme syllabus of Bachelor of Engineering in Information Technology (effective from year 2019-20) with inclusion of cutting edge technology. Information Technology is comparatively a young branch among other engineering disciplines in the University of Mumbai. It is evident from the placement statistics of various colleges affiliated to the University of Mumbai that IT branch has taken the lead in the placement.

The branch also provides multi-faceted scope like better placement and promotion of entrepreneurship culture among students, and increased Industry Institute Interactions. Industries views are considered as stakeholders will design of the syllabus of Information Technology. As per Industries views only 16 % graduates are directly employable. One of the reasons is a syllabus which is not in line with the latest technologies. Our team of faculties has tried to include all the latest technologies in the syllabus. Also first time we are giving skill-based labs and Mini-project to students from third semester onwards which will help students to work on latest IT technologies. Also the first time we are giving the choice of elective from fifth semester such that students will be master in one of the IT domain. The syllabus is peer reviewed by experts from reputed industries and as per their suggestions it covers future trends in IT technology and research opportunities available due to these trends.

We would like to thank senior faculties of IT department of all colleges affiliated to University of Mumbai for significant contribution in framing the syllabus. Also on behalf of all faculties we thank all the industry experts for their valuable feedback and suggestions. We sincerely hope that the revised syllabus will help all graduate engineers to face the future challenges in the field of information and technology

Program Specific Outcome for graduate Program in Information Technology

- 1. Apply Core Information Technology knowledge to develop stable and secure IT system.
- 2. Design, IT infrastructures for an enterprise using concepts of best practices in information Technology and security domain.
- 3. Ability to work in multidisciplinary projects and make it IT enabled.
- 4. Ability to adapt latest trends and technologies like Analytics, Blockchain, Cloud, Data science.

Board of Studies in Information Technology - Team

Dr. Deven Shah (Chairman)

Dr. Lata Ragha (Member)

Dr. Vaishali D. Khairnar (Member)

Dr. Sharvari Govilkar (Member)

Dr. Sunil B. Wankhade (Member)

Dr. Anil Kale (Member)

Dr. Vaibhav Narwade (Member)

Dr. GV Choudhary (Member)

Ad-hoc Board Information Technology University of Mumbai

Program Structure for Third Year Information Technology

Semester V & VI

UNIVERSITY OF MUMBAI

(**With Effect** from 2021-2022)

Semester V

Course Code	Course Name	Teaching Scheme (Contact Hours)		,	Credits As	ssigned			
		The	eory	Pra	ct.	Theory	Prac	t.	Total
ITC501	Internet Programming	3	3			3			3
ITC502	Computer Network Security	3				3			3
ITC503	Entrepreneurship and E-business	3				3			3
ITC504	Software Engineering	3	3			3			3
ITDO501X	Department Optional Course	3	3			3			3
ITL501	IP Lab	-		2) ′	1		1
ITL502	Security Lab	-		2	-		1		1
ITL503	DevOPs Lab			2			1		1
ITL504	Advance DevOPs Lab			2			1		1
ITL505	Professional Communication & Ethics-II (PCE-II)	-		2*+	2*+2		2		2
ITM501	ITM501 Mini Project – 2 A Web Based Business Model		- 4 ^{\$}				2		2
	Total	15 16		15	08		23		
				Ex	aminati	on Scheme			
		Theor v				Term Work	Prac /oral	Total	
Course Code	Course Name	Inter	Internal Assessment Sem Exam		Exam. Duration (in Hrs)				
		Test1	Test2	Avg					
ITC501	Internet Programming	20	20	20	80	3			100
ITC502	Computer Network Security	20	20	20	80	3			100
ITC503	Entrepreneurship and E-business	20 20		20	80	3			100
ITC504	Software Engineering	20 20		20	80	3			100
ITDO501X	ITDO501X Department Optional Course -1 20		20	20	80	3			100
ITL501	IP Lab						25	25	50
ITL502	Security Lab		1				25	25	50
ITL503	DevOPs Lab		1				25	25	50

ITL504	Advance DevOPs Lab	 		-	 25	25	50
ITL505 Professional Communication & Ethics-II (PCE-II)		 			 50	-	50
ITM501	Mini Project – 2 A Web Based Business Model	 		1	 25	25	50
Total		 	100	400	 175	125	800

^{*} Theory class to be conducted for full class

\$ indicates work load of Learner (Not Faculty), for Mini-Project. Students can form groups with minimum 2(Two) and not more than 4(Four). Faculty Load: 1hour per week per four groups.

ITDO501X	Department Optional Course – 1
ITDO5011	Microcontroller Embedded Programming
ITDO5012	Advance Data Management Technologies
ITDO5013	Computer Graphics & Multimedia System
ITDO5014	Advanced Data structure and Analysis



Program Structure for Third Year Information Technology Semester V & VI

UNIVERSITY OF MUMBAI

(With Effect from 2021-2022)

Semester VI


Teaching Scheme

Course	Course Name	(Contact Hours)				Credits Assigned			
Code	Course Nume	The	Theory		ict. it.	Theory	Prac	ct.	Total
ITC601	Data Mining & Business Intelligence	3				3	4		3
ITC602	Web X.0	3			-	3			3
ITC603	Wireless Technology	3	3		-	3	1		3
ITC604	AI and DS – 1	3	3		-	3			3
ITDO601	Department Optional Course – 2	3			-	3			3
ITL601	BI Lab	-	-	2	2	1	1		1
ITL602	Web Lab	-	-	2		-	1		1
ITL603	Sensor Lab	-	-	2			1		1
ITL604	MAD & PWA Lab	-	-	2	: \		1		1
ITL605	DS using Python Skill based Lab			2			1		1
ITM601	ITM601 Mini Project – 2 B Based on ML				4\$		2		2
	Total	1	5	1	4	15	07	,	22
	,	Y	*		Examin	ation Sche	me	,	
			/	Theory	7		Term Work	Prac /oral	Total
Course Code	Course Name	Interi	Internal Assessment End Sem Exam		Exam. Duration (in Hrs)				
		Test1	Test2	Avg					
ITC601	Data Mining & Business Intelligence	20	20	20	80	3			100
ITC602	Web X.0	20	20	20	80	3			100
ITC603	Wireless Technology	20	20	20	80	3			100
ITC604	AI and DS – 1	20	20	20	80	3			100
ITDO601 X	Department Optional Course – 2	20	20	20	80	3			100
ITL601	BI Lab						25	25	50
ITL602	Web Lab						25	25	50
ITL603	Sensor Lab						25	25	50
ITL604	MAD & PWA Lab						25	25	50
ITL605	DS using Python Lab (SBL)						25	25	50

ITM601	Mini Project – 2 B Based on ML	 			 25	25	50
Total		 	100	400	 150	150	800

\$ indicates work load of Learner (Not Faculty), for Mini-Project. Students can form groups with minimum 2(Two) and not more than 4(Four). Faculty Load: 1hour per week per four groups.

ITDO601X	Department Optional Course – 2
ITDO6011	Software Architecture
ITDO6012	Image Processing
ITDO6013	Green IT
ITDO6014	Ethical Hacking and Forensic



Course Code	Course Name	Teaching S (Contact H		Credits Assigned			
		Theory	Practical	Theory	Practical	Total	
ITC501	Internet Programming	03		03		03	

		Examination Scheme								
			Theory							
Course Code	Course Name	Interna	Internal Assessment		End Exam Sem Duration Exam (in Hrs)		Term Pract / Oral		Total	
		Test1	Test2	Avg.	,)			
ITC501	Internet Programming	20	20	20	80	03			100	

Course Objectives:

Sr. No.	Course Objectives
The cours	se aims:
1	To orient students to Web Programming fundamental.
2	To expose students to JavaScript to develop interactive web page development
3	To orient students to Basics of REACT along with installation
4	To expose students to Advanced concepts in REACT
5	To orient students to Fundamentals of node.js
6	To expose students to node is applications using express framework.

Course Outcomes:

Sr. No.	Course Outcomes	Cognitive levels of attainment as per							
		Bloom's Taxonomy							
On succes	On successful completion, of course, learner/student will be able to:								
1	Select protocols or technologies required for various web applications.	L1,L2,L3,L4							
2	Apply JavaScript to add functionality to web pages.	L1, L2, L3							
3	Design front end application using basic React.	L1,L2,L3,L4,L5,L6							
4	Design front end applications using functional components of React.	L1,L2,L3,L4,L5,L6							
5	Design back-end applications using Node.js.	L1,L2,L3,L4,L5,L6							
6	Construct web based Node.js applications using Express.	L1,L2,L3,L4,L5,L6							

Prerequisite: Knowledge of basic programming, network fundamentals and operating systems.

DETAILED SYLLABUS:

Sr. No.	Module	Detailed Content	Hours	CO Mapping
0	Prerequisite	Introduction and basics of HTML, CSS	02	-
I	Web programming fundamentals	Working of web browser, HTTP protocol, HTTPS, DNS, TLS, XML introduction, Json introduction, DOM, URL, URI, REST API. Self-learning Topics: : Nginx server	03	CO1
II	Java script:	Introduction to ES6, Difference between ES5 and ES6. Variables, Condition, Loops, Functions, Events, Arrow functions, Setting CSS Styles using JavaScript, DOM manipulation, Classes and Inheritance. Iterators and Generators, Promise, Client-server communication, Fetch Self-learning Topics: Asynchronous JavaScript, JSON	06	CO2
III	React fundamentals	Installation, Installing libraries, Folder and file structure, Components, Component lifecycle, State and Props, React Router and Single page applications, UI design, Forms, Events, Animations, Best practices. Self-learning Topics: React vs Angular vs Vue	07	CO3
IV	Advanced React:	Functional components- Refs, Use effects, Hooks, Flow architecture, Model-View-Controller framework, Flux, Bundling the application. Web pack. Self-learning Topics: React Native	07	CO4
V	Node.js:	Environment setup, First app, Asynchronous programming, Callback concept, Event loops, REPL, Event emitter, Networking module, Buffers, Streams, File system, Web module. Self-learning Topics: Node.js with Mongodb.	07	CO5
VI	Express:	Introduction, Express router, REST API, Generator, Authentication, sessions, Integrating with React.	07	CO6
		Self-learning Topics: Commercial deployment.		

Text Books:

- 1. Rediscovering JavaScript, Master ES6, ES7, and ES8, By Venkat Subramaniam · 2018
- 2. Learning React Functional Web Development with React and Redux, Alex Banks and Eve Porcello, O'Reilly
- 3. Learning Redux, Daniel Bugl, Packt Publication
- 4. Learning Node.js Development, Andrew Mead, Packt Publishing
- 5. RESTful Web API Design with Node.js 10, Valentin Bojinov, Packt Publication

References:

1. Web Development with Node and Express, Ethan Brown, O'Reilly

Online Resources:

- 2. https://reactjs.org/tutorial/tutorial.html
- 3. https://react-redux.js.org/introduction/quick-start
- 4. https://webpack.js.org/
- 5. https://www.youtube.com/watch?v=-27HAh8c0YU

Assessment:

Internal Assessment (IA) for 20 marks:

• IA will consist of Two Compulsory Internal Assessment Tests. Approximately 40% to 50% of syllabus content must be covered in First IA Test and remaining 40% to 50% of syllabus content must be covered in Second IA Test

> Question paper format

- Question Paper will comprise of a total of six questions each carrying 20 marksQ.1 will be compulsory and should cover maximum contents of the syllabus
- Remaining questions will be mixed in nature (part (a) and part (b) of each question must be from different modules. For example, if Q.2 has part (a) from Module 3 then part (b) must be from any other Module randomly selected from all the modules)
- A total of **four questions** need to be answered

Course Code	Course Name	Teaching S (Contact H		C	redits Assign	ed
		Theory	Practical	Theory	Practical	Total
ITC502	Computer Network Security	03		03		03

	Examination Scheme								
			Theory			4			
Course Code	Course Name	Internal Assessment		End Sem Exam	Exam Duration (in Hrs)	Term Work	Pract / Oral	Total	
		Test1	Test2	Avg.					
ITC502	Computer Network Security	20	20	20	80	03			100

Course Objectives:

Sr. No.	Course Objectives
The cou	rse aims:
1	The basic concepts of computer and Network Security
2	Various cryptographic algorithms including secret key management and different authentication
	techniques.
3	Different types of malicious Software and its effect on the security.
4	Various secure communication standards including IPsec, SSL/TLS and email.
5	The Network management Security and Network Access Control techniques in Computer Security.
6	Different attacks on networks and infer the use of firewalls and security protocols.

Course Outcomes:

Sr. No.	Course Outcomes	Cognitive levels of attainment as per Bloom's Taxonomy
On succ	cessful completion, of course, learner/student will be able to:	
1	Explain the fundamentals concepts of computer security and network	L1, L2
	security.	
2	Identify the basic cryptographic techniques using classical and block	L1
	encryption methods.	
3	Study and describe the system security malicious software.	L1, L2
4	Describe the Network layer security, Transport layer security and	L1, L2
	application layer security.	
5	Explain the need of network management security and illustrate the need	L1, L2
	for NAC.	
6	Identify the function of an IDS and firewall for the system security.	L1,L2, L3

Prerequisite: Basic concepts of Computer Networks & Network Design, Operating System

DETAILED SYLLABUS:

Sr. No.	Module	Detailed Content		CO Mapping
0	Prerequisite	Basic concepts of Computer Networks & Network Design, Operating System	02	
I	Introduction to Network Security & cryptography	Computer security and Network Security(Definition), CIA, Services, Mechanisms and attacks, The OSI security architecture, Network security model. Classical Encryption techniques (mono-alphabetic and poly-alphabetic substitution techniques: Vigenere cipher, playfair cipher, transposition techniques: keyed and keyless transposition ciphers). Introduction to steganography. Self-learning Topics: Study some more classical encryption techniques and solve more problems on all techniques. Homomorphic encryption in cloud computing	07	CO1
II	Cryptography: Key management, distribution and user authentication	Block cipher modes of operation, Data Encryption Standard, Advanced Encryption Standard (AES). RC5 algorithm. Public key cryptography: RSA algorithm. Hashing Techniques: SHA256, SHA-512, HMAC and CMAC, Digital Signature Schemes – RSA, DSS. Remote user Authentication Protocols, Kerberos, Digital Certificate: X.509, PKI Self-learning Topics: Study working of elliptical curve digital signature and its benefits over RSA digital signature.	09	CO2
III	Malicious Software	SPAM, Trojan horse, Viruses, Worms, System Corruption, Attack Agents, Information Theft, Trapdoor, Keyloggers, Phishing, Backdoors, Rootkits, Denial of Service Attacks, Zombie Self-learning Topics: Study the recent malicious software's and their effects.	04	CO3
IV	IP Security, Transport level security and Email Security	IP level Security: Introduction to IPSec, IPSec Architecture, Protection Mechanism (AH and ESP), Transport level security: VPN. Need Web Security considerations, Secure Sockets Layer (SSL)Architecture, Transport Layer Security (TLS), HTTPS, Secure Shell (SSH) Protocol Stack. Email Security: Secure Email S/MIME Screen reader support enabled. Self-learning Topics: Study Gmail security and privacy from Gmail help	07	CO4
V	Network Management Security and Network Access Control	Network Management Security:SNMPv3, NAC:Principle elements of NAC,Principle NAC enforcement methods, How to implement NAC Solutions, Use cases for network access control Self-learning Topics: Explore any open source network management security tool	06	CO5

		IDS, Firewall Design Principles, Characteristics of		
VI	System Security	Firewalls, Types of Firewalls	04	CO6
	-	Self-learning Topics: Study firewall rules table		

Textbooks:

- 1 William Stallings, Cryptography and Network Security, Principles and Practice, 6th Edition, Pearson Education, March 2013.
- 2 Behrouz A. Ferouzan, "Cryptography & Network Security", Tata Mc Graw Hill.
- 3 Mark Stamp's Information Security Principles and Practice, Wiley
- 4 Bernard Menezes, "Cryptography & Network Security", Cengage Learning.

References:

- 1 Applied Cryptography, Protocols, Algorithms and Source Code in C, Bruce Schneier, Wiley.
- 2 Cryptography and Network Security, Atul Kahate, Tata Mc Graw Hill.
- 3 www.rsa.com

Online References:

Sr. No.	Website Name	
1.	https://swayam.gov.in/	
2.	https://nptel.ac.in/	
3.	https://www.coursera.org/	

Assessment:

Internal Assessment (IA) for 20 marks:

• IA will consist of Two Compulsory Internal Assessment Tests. Approximately 40% to 50% of syllabus content must be covered in First IA Test and remaining 40% to 50% of syllabus content must be covered in Second IA Test

> Question paper format

- Question Paper will comprise of a total of six questions each carrying 20 marksQ.1 will be compulsory and should cover maximum contents of the syllabus
- Remaining questions will be mixed in nature (part (a) and part (b) of each question must be from different modules. For example, if Q.2 has part (a) from Module 3 then part (b) must be from any other Module randomly selected from all the modules)
- A total of **four questions** need to be answered

Course Code	Course Code Course Name -		g Scheme et Hours)	Credits Assigned		
Course coue	Course (vame	Theory	Practical	Theory	Practical	Total
ITC503	Entrepreneurship and E-business	03		03		03

		Examination Scheme							
		Theo			ry				
Course Code	Course Name	Internal Assessment		End Sem Exam	Exam Duration (in Hrs)	Term Prac Work / Ora		Total	
		Test1	Test2	Avg.		V			
ITC503	Entrepreneurship and E-business	20	20	20	80	03			100

Course Objectives:

Sr. No.	Course Objectives
The course	aims:
1	Distinguish Entrepreneur and Entrepreneurship starting and feasibility study.
2	Realize the skills required to be an entrepreneur
3	Acquaint the students with challenges of starting new ventures
4	Identify the right sources of fund for starting a new business
5	Be familiarized with concept of E-business Models.
6	Understand various E-business Strategies.

Course Outcomes:

Sr. No.	Course Outcomes	Cognitive levels of attainment as per Bloom's Taxonomy
On successful	completion, of course, learner/student will be able to:	
1	Understand the concept of entrepreneurship and its close relationship with enterprise and owner-management.	L1,L2
2	Understand the nature of business development in the context of existing organizations and of new business start-ups.	L1,L2
3	Comprehended important factors for starting a new venture and business development.	L1,L2,L3
4	Know issues and decisions involved in financing and resourcing a business start-up	L1,L2,L3,L4
5	Describe various E-business Models	L1,L2,L3,L4
6	Discuss various E-business Strategies.	L1,L2,L3,L4

Prerequisite: None

DETAILED SYLLABUS:

Sr. No.	Module	Detailed Content	Hours	CO Mapping
0	Prerequisite	None		
Ι	Introduction	Concept, meaning and definition of Entrepreneur and Entrepreneurship. Evolution of Entrepreneurship, Role of Entrepreneurship in economic Development; Managerial vs entrepreneurial approach; Classification and types of Entrepreneurs. Characteristics and qualities of successful Entrepreneurs; Women Entrepreneurs; Corporate & Social entrepreneurship. Self-learning Topics: Factors impacting emergence of entrepreneurship.	04	CO1
II	Entrepreneu rship Developme nt and Leadership	Entrepreneurial Motivation: motivating factors, Types of startups; Characteristics of entrepreneurial leadership, Components of Entrepreneurial Leadership; Factors influencing entrepreneurial development and motivation, Entrepreneurial Opportunities and challenges, Entrepreneurship process. Types of Enterprises and Ownership Structure: small scale, medium scale and large-scale enterprises: Meaning and definition (evolution), role of small enterprises in economic development; proprietorship, Policies governing SMEs, partnership, Ltd. companies and co-operatives: their formation, capital structure and source of finance. Self-learning Topics: study the white paper https://www.ncert.nic.in/ncerts/l/lebs213.pdf	06	CO2
III	New Venture Planning	Methods to Initiate Ventures; Acquisition-Advantages of acquiring an ongoing venture and examination of key issues; Developing a Marketing plan-customer analysis, sales analysis and competition analysis, Business Plan-benefits of drivers, perspectives in business plan preparation, elements of a business plan; Business plan failures. Self-learning Topics: Refer following URL to study various case studies https://www.entrepreneurindia.co/case-studies	07	CO3
IV	Financing & Managing Venture	Financing Stages; Sources of Finance; Venture Capital; Criteria for evaluating new-venture proposals & Capital-process. Management of venture: objectives and functions of management, scientific management, general and strategic management; introduction to human resource management: planning, job analysis, training, recruitment and selection Self-learning Topics: visit website	06	CO4

		https://www.startupindia.gov.in		
V	Overview of E – business	Concept of E-business, Business Success through adoption of technology, information management for business Initiatives, Performance improvement through e-business. Introduction to various collaborative partnerships, E-commerce: Sectors of e-commerce, B to C, B to B and C to C ecommerce, E-commerce success factors, clicks and Bricks in ecommerce, collaborative commerce. E-Marketplace, M-commerce, E-Government; Various E-business Models, Challenges of the E-Business Models, Globalization of E-business. Self-learning Topics: Social media applications for E-Business, Social media analytics.	08	CO5
VI	Strategic Initiatives for Technology	Customer Relationship Management: The evolution of CRM, functional areas of CRM, contemporary trends - SRM, PRM AND ERM, Future Trends of CRM Enterprise Resource Planning: Core and Extended ERP; components of ERP system; Benefits and Risks of ERP implementation Supply Chain Management: Meaning, definition, importance, and characteristics of SCM, Elements of SCM, Push & Pull supply chain model, Use of e-business to restructure supply chain, Supply chain management implementation Procurement: Meaning and advantages of e-procurement, Types& Drivers of e- procurement, Components of e-procurement systems, Implementation of e-procurement Self-learning Topics: SEM and SEO E-CRM	08	CO6

Textbooks:

- 1 Entrepreneurship; Robert Hisrich, Michael Peters; Tata McGraw Hill Publication
- 2 Entrepreneurship: New venture creation by David Holt, Prentice Hall of India Pvt. Ltd.
- 3 E- Business & E- Commerce Management: Strategy, Implementation, Practice Dave Chaffey, Pearson Education
- **4** E-commerce A Managerial Perspective- P. T. Joseph, Prentice Hall India Publications. Content

References:

- 1 Entrepreneurship and Innovations in E-business An Integrative Perspective by Fang Zhao, Idea Group Publications.
- 2 Business Driven Technology –Haag/Baltzan/Philips –Tata McGraw Hill Publication
- 3 Digital Business and E-commerce Management by <u>Dave Chaffey</u>, <u>David Edmundson-Bird</u>, <u>Tanya Hemphill</u>, Pearson Education
- **4** E-Business 2.0 Roadmap for Success by Dr. Ravi Kalakota, Marcia Robinson, Pearson Education
- 5 Case Studies in International Entrepreneurship: Managing and Financing Ventures in the Global Economy. By Walter Kuemmerle, Walter Kuemmerle, McGraw-Hill/Irwin, 2004.

ISBN: 0072977841.

Note: - It is advisable that faculty should discuss case studies in the classroom

Assessment:

Internal Assessment (IA) for 20 marks:

• IA will consist of Two Compulsory Internal Assessment Tests. Approximately 40% to 50% of syllabus content must be covered in First IA Test and remaining 40% to 50% of syllabus content must be covered in Second IA Test

> Question paper format

- Question Paper will comprise of a total of six questions each carrying 20 marksQ.1 will be compulsory and should cover maximum contents of the syllabus
- Remaining questions will be mixed in nature (part (a) and part (b) of each question must be from different modules. For example, if Q.2 has part (a) from Module 3 then part (b) must be from any other Module randomly selected from all the modules)
- A total of **four questions** need to be answered



Course Code Course Name		· · · · · · · · · · · · · · · · · · ·	g Scheme et Hours)	Credits Assigned			
Course Coue	Course rame	Theory	Practical	Theory	Practical	Total	
ITC504	Software Engineering	03		03		03	

		Examination Scheme								
			Theory				Term Work	Pract/ Oral	Total	
Course Code	Course Name	Internal Assessment			End Sem Exam	Exam Duratio n (in Hrs)	1			
		Test1	Test 2	Avg.						
ITC504	Software Engineering	20	20	20	80	03			100	

Course Objectives:

Sr. No.	Course Objectives
The course	aims:
1	To provide the knowledge of software engineering discipline.
2	To understand Requirements and analyze it
3	To do planning and apply scheduling
4	To apply analysis, and develop software solutions
5	To demonstrate and evaluate real time projects with respect to software engineering
	principles
6	Apply testing and assure quality in software solution.

Course Outcomes:

Sr. No.	Cognitive levels of attainment as per Bloom's Taxonomy	
On succes	ssful completion, of course, learner/student will be able to:	
1	Understand and use basic knowledge in software engineering.	L1, L2
2	Identify requirements, analyze and prepare models.	L1, L2, L3
3	Plan, schedule and track the progress of the projects.	L1, L2, L3
4	Design & develop the software solutions for the growth of society	L1, L2, L3
5	To demonstrate and evaluate real time projects with respect to software	L1, L2, L3, L4
	engineering principles	
6	Apply testing and assure quality in software solution	L1, L2, L3, L4

Prerequisite: Basic programming of knowledge.

DETAILED SYLLABUS:

Sr. No.	Module	Detailed Content	Hours	CO Mapping
0	Prerequisite	None		
Ι	Introduction to Software Engineering	Nature of Software, Software Engineering, Software Process, Capability Maturity Model (CMM) Generic Process Model, Prescriptive Process Models: The Waterfall Model, V-model, Incremental Process Models, Evolutionary Process Models, Concurrent Models, Agile process, Agility Principles, Extreme Programming (XP), Scrum, Kanban model Self-learning Topics: Personal and Team Process Models	06	CO1,CO2
П	Requirement Analysis	Software Requirements: Functional & non-functional — user-system requirement engineering process — feasibility studies — elicitation — validation & management — software prototyping — S/W documentation — Analysis and modelling Requirement Elicitation, Software requirement specification (SRS), Self-learning Topics: prioritizing requirements (Kano diagram) - real life application case study.	07	CO1,CO2
III .	Software Estimation and Scheduling	Management Spectrum, 3Ps (people, product and process) Process and Project metrics Software Project Estimation: LOC, FP, Empirical Estimation Models - COCOMO II Model, Specialized Estimation Techniques, Object based estimation, use-case based estimation Project scheduling: Defining a Task Set for the Software Project, Timeline charts, Tracking the Schedule, Earned Value Analysis Self-learning Topics: Cost Estimation Tools and Techniques, Typical Problems with IT Cost Estimates.	06	CO3
IV	Design Engineering	Design Process & quality, Design Concepts, The design Model, Pattern-based Software Design. 4.2 Architectural Design: Design Decisions, Views, Patterns, Application Architectures, Modeling Component level Design: component, Designing class based components, conducting component-level design, User Interface Design: The golden rules, Interface Design	07	CO3, CO4

		steps & Analysis, Design Evaluation		
		Self-learning Topics: Refinement, Aspects, Refactoring		
		Risk Identification, Risk Assessment, Risk Projection, RMMM		
	Software Risk,	Software Configuration management, SCM repositories, SCM process		
V	Configuration Management	Software Quality Assurance Task and Plan, Metrics, Software Reliability, Formal Technical Review (FTR), Walkthrough	07	CO5
		Self-learning Topics:: Configuration management for WebApps	1	
VI	Software Testing and Maintenance	Testing: Software Quality, Testing: Strategic Approach, Strategic Issues- Testing: Strategies for Conventional Software, Object oriented software, Web Apps- Validating Testing- System Testing- Art of Debugging. Maintenance : Software Maintenance-Software Supportability- Reengineering- Business Process Reengineering- Software Reengineering- Reverse Engineering- Restructuring- Forward Engineering Self-learning Topics: Test Strategies for WebApps	06	CO6
		Sen-learning Topics: Test Strategies for WebApps		

Text Books:

- 1 Roger S. Pressman, Software Engineering: A practitioner's approach, McGraw Hill
- 2 Rajib Mall, Fundamentals of Software Engineering, Prentice Hall India
- 3 PankajJalote, An integrated approach to Software Engineering, Springer/Narosa.
- 4 Ian Sommerville, Software Engineering, Addison-Wesley.

References:

- 1 https://nptel.ac.in/courses/106/101/106101061/
- 2 https://www.youtube.com/watch?v=wEr6mwquPLY
- 3 http://www.nptelvideos.com/video.php?id=911&c=9
- 4 https://onlinecourses.nptel.ac.in/noc19_cs70/unit?unit=25&lesson=66
- 5 https://onlinecourses.nptel.ac.in/noc19_cs70/unit?unit=25&lesson=67
- 6 https://onlinecourses.nptel.ac.in/noc19_cs70/unit?unit=25&lesson=65
- 7 https://onlinecourses.nptel.ac.in/noc19_cs70/unit?unit=25&lesson=64
- 8 https://onlinecourses.nptel.ac.in/noc19_cs70/unit?unit=25&lesson=63

Preferable: Case studies can be discussed on every unit as per requirement for better understanding, examples are given below.

Unit 1	An information system (mental health-care system), wilderness weather system.
Unit 2	Mental health care patient management system (MHC-PMS).
Unit 3	Software Tools for Estimation.

Unit 4	Risk management in Food delivery software.
Unit 5	Study design of Biometric Authentication software.
Unit 6	Selenium Testing with any online application.

Assessment:

Internal Assessment (IA) for 20 marks:

• IA will consist of Two Compulsory Internal Assessment Tests. Approximately 40% to 50% of syllabus content must be covered in First IA Test and remaining 40% to 50% of syllabus content must be covered in Second IA Test.

> Question paper format

- Question Paper will comprise of a total of six questions each carrying 20 marksQ.1 will be compulsory and should cover maximum contents of the syllabus
- Remaining questions will be mixed in nature (part (a) and part (b) of each question must be from different modules. For example, if Q.2 has part (a) from Module 3 then part (b) must be from any other Module randomly selected from all the modules)
- A total of **four questions** need to be answered.



Course Code	Course Name	Teaching Scheme (Contact Hours)		Credits Assigned		
		Theory	Practical	Theory	Practical	Total
ITL501	IP Lab	02			01	01

Course Code	Course Name		Examination Scheme							
			Theory Term Pract / Total Work Oral							
		Internal Assessment			End Sem Exam	Exam Duration (in Hrs)				
		Test1	Test 2	Avg.						
ITL501	IP Lab					-	25	25	50	

Lab Objectives:

Sr. No.	Lab Objectives
The Lab	aims:
1	To orient students to HTML for making webpages
2	To expose students to CSS for formatting web pages
3	To expose students to developing responsive layout
4	To expose students to JavaScript to make web pages interactive
5	To orient students to React for developing front end applications
6	To orient students to Node.js for developing backend applications

Lab Outcomes:

Sr. No.	Course Outcomes	Cognitive levels of		
		attainment as per		
		Bloom's Taxonomy		
On successful	completion, of course, learner/student will be able to:			
1	Identify and apply the appropriate HTML tags to develop a webpage.	L1, L2,L3,L4		
2	Identify and apply the appropriate CSS tags to format data on	L1, L2,L3,L4		
	webpage			
3	Construct responsive websites using Bootstrap	L1, L2,L3,L4,L5,L6		
4	Use JavaScript to develop interactive web pages.	L1, L2,L3,L4,L5,L6		
5	Construct front end applications using React	L1, L2,L3,L4,L5,L6		
6	Construct back end applications using Node.js/Express	L1, L2,L3,L4,L5,L6		

Prerequisite: Knowledge of Java programming and object-oriented programming.

Hardware & Software Requirements:

Hardware Requirement:	Software requirement:
PC i3 processor and above	Google Chrome Browser (latest), Java 8 or above, NodeJS, React. Internet Connection

DETAILED SYLLABUS:

Sr. No.	Module	Detailed Content	Hours	LO Mapping
I	HTML5	Elements, Attributes, Head, Body, Hyperlink, Formatting, Images, Tables, List, Frames, Forms, Multimedia	02	LO1
II	CSS3	Syntax, Inclusion, Color, Background, Fonts, Tables, lists, CSS3 selectors, Pseudo classes, Pseudo elements	02	LO2
III	Bootstrap	Grid system, Forms, Button, Navbar, Breadcrumb, Jumbotron	02	LO3
IV	JavaScript	Variables, Operators, Conditions, Loops, Functions, Events, Classes and Objects, Error handling, Validations, Arrays, String, Date	05	LO4
V	React	Installation and Configuration. JSX, Components, Props, State, Forms, Events, Routers, Refs, Keys.	08	LO5
VI	Node.js	Installation and Configuration, Callbacks, Event loops, Creating express app.	07	LO6

Textbooks:

- 1. HTML 5 Black Book (Covers CSS3, JavaScript, XML, XHTML, AJAX, PHP, jQuery) 2Ed., DT Editorial Services
- 2. Learning React Functional Web Development with React and Redux, Alex Banks and Eve Porcello, O'Reilly
- 3. Learning Node is Development, Andrew Mead, Packt Publishing

References:

- 1. https://www.tutorialspoint.com/
- 2. https://reactjs.org/tutorial/tutorial.html
- 3. https://nodejs.dev/learn
- 4. https://www.youtube.com/watch?v=-27HAh8c0YU

Term Work: Term Work shall consist of at least 12 to 15 practicals based on the above list. Also Term work Journal must include at least 2 assignments.

Term Work Marks: 25 Marks (Total marks) = 15 Marks (Experiment) + 5 Marks (Assignments) + 5 Marks (Attendance)

Practical & Oral Exam: An Practical & Oral exam will be held based on the above syllabus.

Course	Course Name	Teaching S (Contact F			Credits Assi	gned
Code	0002801	Theory	Practical	Theory	Practical	Total
ITL502	Security Lab		02		01	01

			Examination Sci					me				
			Theor									
Course Code	Course Name	Internal Assessment		End Sem Exam	Exam Duration (in Hrs)	Term Work	Pract / Oral	Total				
		Test1	Test 2	Avg.		X						
ITL502	Security Lab					-	25	25	50			

Lab Objectives:

	objectives.							
Sr. No.	Lab Objectives							
The La	The Lab experiments aims:							
1	To apply the knowledge of symmetric cryptography to implement classical ciphers.							
2	To analyze and implement public key encryption algorithms, hashing and digital signature							
	algorithms.							
3	To explore the different network reconnaissance tools to gather information about networks.							
4	To explore the tools like sniffers, port scanners and other related tools for analyzing.							
5	To Scan the network for vulnerabilities and simulate attacks.							
6	To set up intrusion detection systems using open-source technologies							
	and to explore email security.							

Lab Outcomes:

Sr. No.	Lab Outcomes	Cognitive levels of attainment as per Bloom's Taxonomy
On succ	cessful completion, of course, learner/student will be able to:	
1	Illustrate symmetric cryptography by implementing classical ciphers.	L1,L2
2	Demonstrate Key management, distribution and user authentication.	L1,L2
3	Explore the different network reconnaissance tools to gather information about networks	L1,L2, L3
4	Use tools like sniffers, port scanners and other related tools for analyzing packets in a network.	L1,L2,L3
5	Use open-source tools to scan the network for vulnerabilities and simulate attacks.	L1,L2,L3
6	Demonstrate the network security system using open source tools.	L1,L2

Prerequisite: Basic concepts of Computer Networks & Network Design, Operating System

Hardware & Software Requirements:

Hardware Requirement:	Software requirement:
PC With following Configuration	1. Windows or Linux Desktop OS
 Intel Core i3/i5/i7 Processor 4 GB RAM 	2. wireshark
3. 500 GB Harddisk	3. ARPWATCH
	4. Kismet, NetStumbler
	5. NESSU

DETAILED SYLLABUS:

Sr. No.	Detailed Content	Hours	LO Mapping
I	Classical Encryption techniques (mono-alphabetic and poly- alphabetic substitution techniques: Vigenere cipher, playfair cipher)	04	LO1
II	1)Block cipher modes of operation using a)Data Encryption Standard b)Advanced Encryption Standard (AES). 2)Public key cryptography: RSA algorithm. 3)Hashing Techniques: HMAC using SHA 4)Digital Signature Schemes – RSA, DSS.	06	LO2
III	 Study the use of network reconnaissance tools like WHOIS, dig, traceroute, nslookup to gather information about networks and domain registrars. Study of packet sniffer tools Wireshark, :- a. Observer performance in promiscuous as well as non-promiscuous mode. Show the packets can be traced based on different filters. 	04	LO3
IV	 Download and install nmap. Use it with different options to scan open ports, perform OS fingerprinting, ping scan, tcp port scan, udp port scan, etc. 	04	LO4
V	a) Keylogger attack using a keylogger tool.b) Simulate DOS attack using Hping or other toolsc) Use the NESSUS/ISO Kali Linux tool to scan the network for vulnerabilities.	04	LO5
VI	 Set up IPSec under Linux. Set up Snort and study the logs. Explore the GPG tool to implement email security 	04	LO6

Text Books

- Build your own Security Lab, Michael Gregg, Wiley India. CCNA Security, Study Guide, TIm Boyles, Sybex. 1
- 2
- Hands-On Information Security Lab Manual, 4th edition, Andrew Green, Michael Whitman, 3

Herbert Mattord.

4 The Network Security Test Lab: A Step-by-Step Guide Kindle Edition, Michael Gregg.

References:

- 1 Network Security Bible, Eric Cole, Wiley India.
- 2 Network Defense and Countermeasures, William (Chuck) Easttom.
- Principles of Information Security + Hands-on Information Security Lab Manual, 4th Ed., Michael E. Whitman, Herbert J. Mattord.
- 4 IITB virtual Lab: http://cse29-iiith.vlabs.ac.in/
- 5 https://www.dcode.fr/en

G N								
Sr.No	Experiment Title							
1.	Breaking the Mono-alphabetic Substitution Cipher using							
	Frequency analysis method.							
2.	Design and Implement a product cipher using Substitution ciphers.							
3.	Cryptanalysis or decoding Playfair, vigenere cipher.							
4.	Encrypt long messages using various modes of operation using AES or DES.							
	15 5 15 15							
5.	Cryptographic Hash Functions and Applications (HMAC): to							
	understand the need, design and applications of collision resistant							
	hash functions.							
6.	Implementation and analysis of RSA cryptosystem and Digital							
_	signature scheme using RSA.							
7.	Study the use of network reconnaissance tools like WHOIS, dig,							
	traceroute, nslookup to gather information about networks and							
	domain registrars.							
8.	Study of packet sniffer tools wireshark: - a. Observer performance							
	in promiscuous as well as non-promiscuous mode. b. Show the							
	packets can be traced based on different filters.							
9.	Download, install nmap and use it with different options to scan							
	open ports, perform OS fingerprinting, ping scan, tcp port scan,							
	udp port scan, etc.							
10.	Study of malicious software using different tools:							
	a) Keylogger attack using a keylogger tool.							
	b) Simulate DOS attack using Hping or other tools							
	c) Use the NESSUS/ISO Kali Linux tool to scan the network for							
	vulnerabilities.							
11.	Study of Network security by							
	a) Set up IPSec under Linux.							
	b) Set up Snort and study the logs.							
/	c) Explore the GPG tool to implement email security							

Term Work: Term Work shall consist of at least 12 to 15 practicals based on the above list. Also Term work Journal must include at least 2 assignments.

Term Work Marks: 25 Marks (Total marks) = 15 Marks (Experiment) + 5 Marks (Assignments) + 5 Marks (Attendance)

Practical & Oral Exam: An Practical & Oral exam will be held based on the above syllabus.

Course Code	Course Name	Teaching Scheme (Contact Hours)			Credits Assig	ned
Couc		Theory	Practical	Theory	Practical	Total
ITL503	DevOPs Lab		02		01	01

		Examination Scheme							
				Theor	y		7		
Course Code	Course Name	Internal Assessment Sem Duration Work / Oral Exam (in Hrs)				Total			
		Test1	Test 2	Avg.					
ITL503	DevOPs Lab		(<u> </u>	i	25	25	50

Lab Objectives:

Sr.	Lab Objectives						
No.							
The	The Lab experiments aims:						
1	To understand DevOps practices which aims to simplify Software Development Life Cycle						
2	To be aware of different Version Control tools like GIT, CVS or Mercurial						
3	To Integrate and deploy tools like Jenkins and Maven, which is used to build, test and deploy						
	applications in DevOps environment						
4	To be familiarized with selenium tool, which is used for continuous testing of applications deployed.						
5	To use Docker to Build, ship and manage applications using containerization						
6	To understand the concept of Infrastructure as a code and install and configure Ansible tool.						

Lab Outcomes:

Sr. No.	Lab Outcomes	Cognitive levels of attainment as per Bloom's Taxonomy					
On s	uccessful completion, of course, learner/student will be able to:						
1	To understand the fundamentals of DevOps engineering and be fully proficient	L1,L2					
	with DevOps terminologies, concepts, benefits, and deployment options to meet						
	your business requirements						
2	To obtain complete knowledge of the "version control system" to effectively track	L1,L2					
	changes augmented with Git and GitHub						
3	To understand the importance of Jenkins to Build and deploy Software	L1,L2					
	Applications on server environment						
4	Understand the importance of Selenium and Jenkins to test Software Applications	L1,L2					

5	To understand concept of containerization and Analyze the Containerization of OS images and deployment of applications over Docker	L1,L2,L3
6	To Synthesize software configuration and provisioning using Ansible.	L1,L2,L3

Prerequisite: Operating System, Linux Administration, Java /Web Application Programming, and Software Engineering.

Hardware & Software Requirements:

Hardware Requirements	Software Requirements	Other Requirements
PC With following Configuration	1. Linux / Windows Operating	1. Internet Connection for installing
1. Intel i3 core or above	system	additional packages
2. 4 GB RAM or above	2. VIRTUAL BOX/ VMWARE	2. GitHub account
3. 500 GB HDD		3. Docker hub account
4. Network interface card		

DETAILED SYLLABUS:

Sr. No.	Module	Detailed Content	Hours	LO Mapping
0	Prerequisite	Knowledge of Linux Operating system, installation and configuration of services and command line basics, Basics of Computer Networks and Software Development Life cycle.	00	LO1
Ι	Introduction to Devops	Understanding of the process to be followed during the development of an application, from the inception of an idea to its final deployment. Learn about the concept of DevOps and the practices and principles followed to implement it in any company's software development life cycle. Learn about the phases of Software Lifecycle. Get familiar with the concept of Minimum Viable Product (MVP) & Cross-functional Teams. Understand why DevOps evolved as a prominent culture in most of the modern-day startups to achieve agility in the software development process Self-Learning Topics: Scrum, Kanban, Agile	04	LO1
II	Version Control	 In this module you will learn: GIT Installation, Version Control, Working with remote repository GIT Cheat sheet Create and fork repositories in GitHub Apply branching, merging and rebasing concepts. Implement different Git workflow strategies in real-time scenarios Understand Git operations in IDE Self-Learning Topics: AWS Codecommit, Mercurial, Subversion, Bitbucket, CVS 	04	LO1 & LO2
III	Continuous Integration using Jenkins	In this module, you will know how to perform Continuous Integration using Jenkins by building and automating test cases using Maven / Gradle / Ant. • Introduction to Jenkins (With Architecture) • Introduction to Maven / Gradle / Ant.	04	LO1 & LO3

IV	Continuous Testing with Selenium	 Jenkins Management Adding a slave node to Jenkins Build the pipeline of jobs using Maven / Gradle / Ant in Jenkins, create a pipeline script to deploy an application over the tomcat server Self-Learning Topics: Travis CI, Bamboo, GitLab, AWS CodePipeline In this module, you will learn about selenium and how to automate your test cases for testing web elements. You will also get introduced to X-Path, TestNG and integrate Selenium with Jenkins and Maven. Introduction to Selenium Installing Selenium Creating Test Cases in Selenium WebDriver Run Selenium Tests in Jenkins Using Maven Self-Learning Topics: Junit, Cucumber 	04	LO1, LO3 & LO4
V	Continuous Deployment: Containerizatio n with Docker	 In this module, you will be introduced to the core concepts and technology behind Docker. Learn in detail about container and various operations performed on it. Introduction to Docker Architecture and Container Life Cycle Understanding images and containers Create and Implement docker images using Dockerfile. Container Lifecycle and working with containers. To Build, deploy and manage web or software application on Docker Engine. Publishing image on Docker Hub. Self-Learning Topics: Docker Compose, Docker Swarm.	05	LO1 & LO5
VI	Continuous Deployment: Configuration Management with Puppet	In this module, you will learn to Build and operate a scalable automation system. Puppet Architecture Puppet Master Slave Communication Puppet Blocks Installation and Configuring Puppet Master and Agent on Linux machines Use exported resources and forge modules to set up Puppet modules Create efficient manifests to streamline your deployments Self-Learning Topics: Ansible, Saltstack	05	LO1 & LO6

Text books

- 1. DevOps Bootcamp, Sybgen Learning
- 2. Karl Matthias & Sean P. Kane, Docker: Up and Running, O'Reilly Publication.
- 3. Len Bass,Ingo Weber,Liming Zhu,"DevOps, A Software Architects Perspective", AddisonWesley-Pearson Publication.
- 4. John Ferguson Smart," Jenkins, The Definitive Guide", O'Reilly Publication.
- 5. Mastering Puppet 5: Optimize enterprise-grade environment performance with Puppet, by Ryan Russell-

References:

- 1. Sanjeev Sharma and Bernie Coyne," DevOps for Dummies", Wiley Publication
- 2. Httermann, Michael, "DevOps for Developers", Apress Publication.
- 3. Joakim Verona, "Practical DevOps", Pack publication
- 4. Puppet 5 Essentials Third Edition: A fast-paced guide to automating your infrastructure by Martin Alfke Packt Publishing; 3rd Revised edition (September 13, 2017)

List of Experiments:

Sr.No	Experiment Title	
1.	To understand DevOps: Principles, Practices, and DevOps	
	Engineer Role and Responsibilities.	
2	T. 1 . 1V . C . 10	
2.	To understand Version Control System / Source Code	
2	Management, install git and create a GitHub account.	
3.	To Perform various GIT operations on local and Remote repositories using GIT Cheat-Sheet	
	repositories using GTT Cheat-Sheet	
4.	To understand Continuous Integration, install and configure	
	Jenkins with Maven/Ant/Gradle to setup a build Job.	
_		
5.	To Build the pipeline of jobs using Maven / Gradle / Ant in	
	Jenkins, create a pipeline script to Test and deploy an application over the tomcat server.	
	over the tonical server.	
6.	To understand Jenkins Master-Slave Architecture and scale your	
	Jenkins standalone implementation by implementing slave nodes.	
7.	To Setup and Run Selenium Tests in Jenkins Using Maven.	
8.	To understand Docker Architecture and Container Life Cycle,	
0.	install Docker and execute docker commands to manage images	
	and interact with containers.	
9.	To learn Dockerfile instructions, build an image for a sample web	
	application using Dockerfile.	
10.	To install and Configure Pull based Software Configuration	
10.	Management and provisioning tools using Puppet.	
	ividing ement and provisioning tools using rappet.	
11.	To learn Software Configuration Management and provisioning	
	using Puppet Blocks(Manifest, Modules, Classes, Function)	
12	To provision a LAMD/MEAN Stack using Dynnat Manifest	
12	To provision a LAMP/MEAN Stack using Puppet Manifest.	

Term Work: Term Work shall consist of at least 12 to 15 practicals based on the above list. Also Term work Journal must include at least 2 assignments, one of which must include a Case study on DevOps Implementation in real world and the other one can be based on the self-learning topics mentioned in syllabus.

Term Work Marks: 25 Marks (Total marks) = 15 Marks (Experiment) + 5 Marks (Assignments) + 5 Marks (Attendance)

Practical & Oral Exam: An Practical & Oral exam will be held based on the above syllabus.

Course Code	Course Name	Teaching Scheme (Contact Hours)		Credits Assigned			
		Theory	Practical	Theory	Practical	Total 01	
ITL504	Advance DevOps Lab		02		01	01	

					Exam	ination Sch	eme 🔏			
				Theory		Theory		4		
Course Code	Course Name	Intern	al Assess	sment	End Sem Exam	Exam Duration (in Hrs)	Term Work	Pract / Oral	Total	
		Test1	Test 2	Avg.						
ITL504	Advance DevOps Lab		1		1		25	25	50	

Lab Objectives:

Sr.	Lab Objectives
No.	
The La	b experiments aims:
1	To understand DevOps practices and cloud native environments to achieve continuous software
	delivery pipelines and automated operations that address the gap between IT resources and growing
	cloud complexity.
2	To Use Kubernetes services to structure N-tier applications.
3	To be familiarized with Infrastructure as code for provisioning, compliance, and management of
	any cloud infrastructure, and service.
4	To understand that security and speed in software development are not inversely-related objectives
	Internalizing the contribution of tools and automation in DevSecOps
5	To understand various troubleshooting techniques by monitoring your entire infrastructure and
	business processes
6	To understand how software and software-defined hardware are provisioned dynamically.

Lab Outcomes:

Sr. No.	Lab Outcomes	Cognitive levels of attainment as per Bloom's Taxonomy
On succe	ssful completion, of course, learner/student will be able to:	
1	To understand the fundamentals of Cloud Computing and be fully proficient with Cloud based DevOps solution deployment options to meet your business requirements	L1,L2
2	To deploy single and multiple container applications and manage application deployments with rollouts in Kubernetes	L1,L2,L3
3	To apply best practices for managing infrastructure as code environments and use terraform to define and deploy cloud	L1,L2,L3

	infrastructure.	
4	To identify and remediate application vulnerabilities earlier and help	L1,L2,L3
	integrate security in the development process using SAST Techniques.	
5	To use Continuous Monitoring Tools to resolve any system errors	L1,L2,L3
	(low memory, unreachable server etc.) before they have any negative	
	impact on the business productivity	
6	To engineer a composition of nano services using AWS Lambda and	L1,L2,L3
	Step Functions with the Serverless Framework	

Prerequisite: Operating System, Linux Administration, Java /Web Application Programming, Software Engineering, Cloud Computing and DevOps Ecosystem.

Hardware & Software Requirements:

Hardware Requirements			Software Requirements	Other Requirements		
PC	PC With following		1. Linux / Windows Operating	1. Internet Connection for installing		
Confi	Configuration		system	additional packages		
1. Inte	1. Intel i3 core or above		2. VIRTUAL BOX/ VMWARE	2. GitHub account		
2. 4 G	2. 4 GB RAM or above			3. AWS free tier account		
3. 500 GB HDD						
4. Net	4. Network interface card					

DETAILED SYLLABUS:

Sr. No.	Module	Detailed Content	Hour s	LO Mapping
0	Prerequisite	Knowledge of Linux Operating system, installation and configuration of services and command line basics, Basics of Computer Networks, Software Development Life cycle, Cloud Computing and DevOps Ecosystem.	02	
I	Introduction to Devops on Cloud	Learn about various cloud services and service providers, also get the brief idea of how to implement DevOps over Cloud Platforms. Introduction to high availability architecture and auto-scaling • Set up the DevOps infrastructure on the cloud • Work and set up IDE on Cloud9 • Deploy projects on AWS using Code Build, CodeDeploy, and CodePipeline Self-Learning Topics: AWS Codestar	04	LO1
II	Container Orchestration using Kubernetes	In this module, you will learn how Kubernetes automates many of the manual processes involved in deploying, managing, and scaling containerized applications. Install and configure Kubernetes Spin Up a Kubernetes Cluster Check the Nodes of Your Kubernetes Cluster	04	LO1, LO2

		Installing kubectl to manage cluster and deploy Your First Kubernetes Application		
		Self-Learning Topics:		
		 Using Services and Ingresses to Expose Deployments 		
		 Perform logging, monitoring, services, and volumes in Kubernetes. 		
	Infrastructure Automation with	In this module you will learn, Infrastructure as code for provisioning, compliance, and management of any cloud infrastructure, and service.	(
		Introduction to Infrastructure as Code with Terraform	7	
		Install, Build, change and Destroy Infrastructure using Terraform.	04	101 102
III	Terraform	Self-Learning Topics:	04	LO1, LO3
		Terraform		
		Create Resource Dependencies		
		Provision Infrastructure		
		Define Input Variables, Query Data with output and store remote state		
IV	DevSecOps: Static Application Security Testing (SAST)	In this module, you will learn to identify and remediate application vulnerabilities earlier and help integrate security in the development process using tools like SonarQube / Gitlab / • Perform static analysis on application source code and binaries. • Spot potential vulnerabilities before deployment	04	LO1, LO4
		 Analysis of java / web-based project Jenkins SonarQube / Gitlab Integration 		
		Self-Learning Topics: Snyk, OWASP ZAP, Analysis Core Plugin		
V	DevSecOps: Continuous Monitoring	In this module, you will learn to detect, report, respond to the attacks and issues which occur within the infrastructure. • Introduction to Continuous Monitoring • Introduction to Nagios • Installing Nagios • Nagios Plugins (NRPE) and Objects Nagios Commands and Notification • Monitoring of different servers using Nagios	04	LO1, LO5

		Self-Learning Topics: Splunk, Snort, Tenable	
VI	NoOps: Serverless Computing	In this module, you will learn serverless computing platform like AWS Lambda, which allows you to build your code and deploy it without ever needing to configure or manage underlying servers.	
		AWS Lambda - Overview and Environment Setup	
		Building and Configuring the Lambda function (NODEJS/PYTHON/JAVA) 04	LO1, LO6
		Creating & Deploying using AWS Console/CLI	
		Creating & Deploying using Serverless Framework	
		Self-Learning Topics: AWS Lambda	
		Create a REST API with the Serverless Framework	

Textbooks:

- 1. AWS Certified SysOps Administrator Official Study Guide: Associate Exam by Stephen Cole (Author), Gareth Digby (Author), Chris Fitch (Author), Steve Friedberg (Author), Shaun Qual
- 2. AWS Certified Solutions Architect Official Study Guide: Associate Exam by Joe Baron
- 3. Terraform: Up & Running Writing Infrastructure as Code, Second Edition by Yevgeniy Brikman, O'Reilly
- 4. Kubernetes: Up and Running Dive into the Future of Infrastructure, Second Editionby Brendan Burns, O'Reilly
- 5. Going Serverless with AWS Lambda: Leveraging the latest services from the AWS cloud by Ajay Pherwani , Shroff/X-Team;
- 6. Learning Nagios, Packt Publishing.

References:

- 1. Learning Aws Second Edition: Design, build, and deploy responsive applications using AWS by Amit Shah Aurobindo Sarkar
- 2. Mastering Aws Lambda by Yohan Wadia Udita Gupta

List of Experiments:

Sr.	Experiment Title
No	
1	To understand the benefits of Cloud Infrastructure and Setup AWS Cloud9 IDE, Launch AWS
	Cloud9 IDE and Perform Collaboration Demonstration.
2	To Build Your Application using AWS CodeBuild and Deploy on S3 / SEBS using AWS
	CodePipeline, deploy Sample Application on EC2 instance using AWS CodeDeploy.
3	To understand the Kubernetes Cluster Architecture, install and Spin Up a Kubernetes Cluster on
	Linux Machines/Cloud Platforms.
4	To install Kubectl and execute Kubectl commands to manage the Kubernetes cluster and deploy
	Your First Kubernetes Application.

5	To understand terraform lifecycle, core concepts/terminologies and install it on a Linux Machine.
6	To Build, change, and destroy AWS / GCP / Microsoft Azure / Digital Ocean infrastructure Using
	Terraform.
7	To understand Static Analysis SAST process and learn to integrate Jenkins SAST to
	SonarQube/GitLab.
8	Create a Jenkins CICD Pipeline with SonarQube / GitLab Integration to perform a static analysis
	of the code to detect bugs, code smells, and security vulnerabilities on a sample Web / Java /
	Python application.
9	To Understand Continuous monitoring and Installation and configuration of Nagios Core,
	Nagios Plugins and NRPE (Nagios Remote Plugin Executor) on Linux Machine.
10	To perform Port, Service monitoring, Windows/Linux server monitoring using Nagios.
11	To understand AWS Lambda, its workflow, various functions and create your first Lambda
	functions using Python / Java / Nodejs.
12	To create a Lambda function which will log "An Image has been added" once you add an
	object to a specific bucket in S3.

Term Work: Term Work shall consist of at least 12 to 15 practicals based on the above list. Also Term work Journal must include at least 2 assignments based on the self-learning topics mentioned in syllabus.

Term Work Marks: 25 Marks (Total marks) = 15 Marks (Experiment) + 5 Marks (Assignments) + 5 Marks (Attendance)

Practical & Oral Exam: An Practical & Oral exam will be held based on the above syllabus.



Course Code	Course Name	Tea	ching sche	me		Cred	it assigne	d
ITL505	Professional	Theory	Pract.	Tut.	Theory	Pract.	Tut.	Total
	Communication & Ethics-II (PCE-II)		2*+2 Hours (Batch-wise)			02		02

*Theory class to be conducted for full class.

						Examinat	ion Scher	ne			
Course Code			Theory								
	Course Name	Interna	l Assess	sment	nent End Durat		. Term		Oral	Internal	Total
Code		Test	Test	Avg		Duration	work	Pract	Orai	Oral	Total
		1	2		sem	(hrs)			1		
ITL505	Professional										
	Communicati						25			25	50
	on & Ethics-II						25			25	50
	(PCE-II)										

Course Code	Course Name Credits
ITL505	Professional Communication & Ethics-II (PCE-II) 02
Course Rationale	This curriculum is designed to build up a professional and ethical approach, effective oral and written communication with enhanced soft skills. Through practical sessions, it augments student's interactive competence and confidence to respond appropriately and creatively to the implied challenges of the global Industrial and Corporate requirements. It further inculcates the social responsibility of engineers as technical citizens.
Course Objectives	 To discern and develop an effective style of writing important technical/business documents. To investigate possible resources and plan a successful job campaign. To understand the dynamics of professional communication in the form of group discussions, meetings, etc. required for career enhancement. To develop creative and impactful presentation skills. To analyze personal traits, interests, values, aptitudes and skills. To understand the importance of integrity and develop a personal code of ethics.
Course Outcomes	 Plan and prepare effective business/ technical documents which will in turn provide solid foundation for their future managerial roles. strategize their personal and professional skills to build a professional image and meet the demands of the industry. emerge successful in group discussions, meetings and result-oriented agreeable solutions in group communication situations. deliver persuasive and professional presentations. develop creative thinking and interpersonal skills required for effective professional communication. apply codes of ethical conduct, personal integrity and norms of organizational behaviour.

Module	Contents	Hours
	ADVANCED TECHNICAL WRITING :PROJECT/PROBLEM	
	BASED LEARNING (PBL)	
	1.1 Purpose and Classification of Reports:	
	Classification on the basis of:	
	Subject Matter (Technology, Accounting, Finance, Marketing, etc.)	
	Time Interval (Periodic, One-time, Special)	
	• Function (Informational, Analytical, etc.)	
	Physical Factors (Memorandum, Letter, Short & Long)	
	1.2. Parts of a Long Formal Report:	,
	Prefatory Parts (Front Matter)	
	Report Proper (Main Body)	
	Appended Parts (Back Matter)	7
	1.3. Language and Style of Reports	
	Tense, Person & Voice of Reports	
	Numbering Style of Chapters, Sections, Figures, Tables and	
1	Equations	06
	Referencing Styles in APA & MLA Format	
	Proofreading through Plagiarism Checkers	
	1.4. Definition, Purpose & Types of Proposals	
	Solicited (in conformance with RFP) & Unsolicited Proposals	
	Types (Short and Long proposals)	
	1.5. Parts of a Proposal	
	• Elements	
	Scope and Limitations	
	• Conclusion	
	1.6. Technical Paper Writing	
	Parts of a Technical Paper (Abstract, Introduction,	
	Research Methods, Findings and Analysis, Discussion, Limitations,	
	Future Scope and References)	
	Language and Formatting Defending to the Formatting	
	Referencing in IEEE Format EMPLOYMENT SKILLS	
	EMPLOYMENT SKILLS 2.1. Cover Letter & Resume	
Ì	Parts and Content of a Cover Letter	
	Difference between Bio-data, Resume & CV	
	Essential Parts of a Resume	
	Types of Resume (Chronological, Functional & Combination)	
	2.2 Statement of Purpose	
2	Importance of SOP	06
-	 Tips for Writing an Effective SOP 	00
	2.3 Verbal Aptitude Test	
	Modelled on CAT, GRE, GMAT exams	
	2.4. Group Discussions	
	Purpose of a GD	
	Parameters of Evaluating a GD	
	Types of GDs (Normal, Case-based & Role Plays)	

	• CD Etiquettes	
	• GD Etiquettes 2.5. Personal Interviews	
	Planning and Preparation	
	• Types of Questions	
	Types of Interviews (Structured, Stress, Behavioural, Problem	
	Solving & Case-based)	
	• Modes of Interviews: Face-to-face (One-to one and Panel)	
	Telephonic, Virtual	
	BUSINESS MEETINGS	
	1.1. Conducting Business Meetings	
	Types of Meetings	•
	Roles and Responsibilities of Chairperson, Secretary and Members	
3	Meeting Etiquette	02
	3.2. Documentation	1
	• Notice	
	Agenda	
	• Minutes	
	TECHNICAL/ BUSINESS PRESENTATIONS	
	1.1 Effective Presentation Strategies	
	Defining Purpose	
	Analyzing Audience, Location and Event	
	Gathering, Selecting & Arranging Material	
	Structuring a Presentation	
	Making Effective Slides	
4	Types of Presentations Aids	02
	• Closing a Presentation	
	Platform skills	
	Sharing Responsibility in a Team	
	 Building the contents and visuals together 	
	Transition Phases INTERPERSONAL SKILLS	
	1.1. Interpersonal Skills	
	Emotional Intelligence	
	Leadership & Motivation	
	Conflict Management & Negotiation Time Management	
5	• Time Management	08
-	Assertiveness	
	• Decision Making	
	5.2 Start-up Skills	
	• Financial Literacy	
	Risk Assessment	
	Data Analysis (e.g. Consumer Behaviour, Market Trends, etc.)	
	CORPORATE ETHICS	
	6.1Intellectual Property Rights	
6	• Copyrights	02
U	Trademarks	U <i>2</i>
	• Patents	
	Industrial Designs	

- Geographical Indications
- Integrated Circuits
- Trade Secrets (Undisclosed Information)

6.2 Case Studies

Cases related to Business/ Corporate Ethics

List of assignments:

(In the form of Short Notes, Questionnaire/ MCQ Test, Role Play, Case Study, Quiz, etc.)

- 1. Cover Letter and Resume
- 2. Short Proposal
- 3. Meeting Documentation
- 4. Writing a Technical Paper/ Analyzing a Published Technical Paper
- 5. Writing a SOP
- 6. IPR
- 7. Interpersonal Skills
- 8. Aptitude test (Verbal Ability)

Note:

- 1. The Main Body of the project/book report should contain minimum 25 pages (excluding Front and Back matter).
- 2. The group size for the final report presentation should not be less than 5 students or exceed 7 students.
- 3. There will be an end-semester presentation based on the book report.

Assessment:

Term Work:

Term work shall consist of minimum 8 experiments.

The distribution of marks for term work shall be as follows:

Assignment 10 Marks

Attendance : 5 Marks

Presentation slides : 5 Marks Book Report (hard copy) : 5 Marks

The final certification and acceptance of term work ensures the satisfactory performance of laboratory work and minimum passing in the term work.

Internal oral:

Oral Examination will be based on a GD & the Project/Book Report presentation.

Group Discussion : 10 marks
Project Presentation : 10 Marks
Group Dynamics : 5 Marks

Books Recommended:

Textbooks and Reference books:

- 1. Arms, V. M. (2005). Humanities for the engineering curriculum: With selected chapters from Olsen/Huckin: Technical writing and professional communication, second edition. Boston, MA: McGraw-Hill.
- 2. Bovée, C. L., & Thill, J. V. (2021). Business communication today. Upper Saddle River, NJ: Pearson.
- 3. Butterfield, J. (2017). *Verbal communication: Soft skills for a digital workplace*. Boston, MA: Cengage Learning.
- 4. Masters, L. A., Wallace, H. R., & Harwood, L. (2011). *Personal development for life and work*. Mason: South-Western Cengage Learning.
- 5. Robbins, S. P., Judge, T. A., & Campbell, T. T. (2017). Organizational behaviour. Harlow, England:

Pearson.

- 6. Meenakshi Raman, Sangeeta Sharma (2004) Technical Communication, Principles and Practice. Oxford University Press
- 7. Archana Ram (2018) Place Mentor, Tests of Aptitude For Placement Readiness. Oxford University Press Sanjay Kumar & PushpLata (2018). Communication Skills a workbook, New Delhi: Oxford University Press.



Course Code	Course	Teaching (Contact			Credits	Assigned		
Course Couc	Name	Theory	Practical	Tutorial	Theory	Practical	Tutorial	Total
ITM501	Mini Project - 2 A Web Based Business Model		04			02		02

Course	Course				Examina	ation Scheme	4	
Code	Name		Theo	ry Marks			(
		Inte	rnal asse	ssment	End	Term Work	Pract. /Oral	Total
		Test1	Test 2	Avg.	Sem. Exam	Term work	Tracestoral	Total
ITM501	Mini Project - 2 A Web Based Business Model			1		25	25	50

- 1. To acquaint with the process of identifying the needs and converting it into the problem.
- 2. To familiarize the process of solving the problem in a group.
- 3. To acquaint with the process of applying basic engineering fundamentals to attempt solutions to the problems.
- 4. To inculcate the process of self-learning and research.

Course Outcome: Learner will be able to...

- 1. Identify problems based on societal /research needs.
- 2. Apply Knowledge and skill to solve societal problems in a group.
- 3. Develop interpersonal skills to work as member of a group or leader.
- 4. Draw the proper inferences from available results through theoretical/ experimental/simulations.
- 5. Analyse the impact of solutions in societal and environmental context for sustainable development.
- 6. Use standard norms of engineering practices
- 7. Excel in written and oral communication.
- 8. Demonstrate capabilities of self-learning in a group, which leads to life long learning.
- 9. Demonstrate project management principles during project work.

Guidelines for Mini Project

- Students shall form a group of 3 to 4 students, while forming a group shall not be allowed less than three or more than four students, as it is a group activity.
- Students should do survey and identify needs, which shall be converted into problem statement for mini project in consultation with faculty supervisor/head of department/internal committee of faculties.
- Students hall submit implementation plan in the form of Gantt/PERT/CPM chart, which will cover weekly activity of mini project.
- A log book to be prepared by each group, wherein group can record weekly work progress, guide/supervisor can verify and record notes/comments.
- Faculty supervisor may give inputs to students during mini project activity; however, focus shall be on self-learning.

- Students in a group shall understand problem effectively, propose multiple solution and select best possible solution in consultation with guide/ supervisor.
- Students shall convert the best solution into working model using various components of their domain areas and demonstrate.
- The solution to be validated with proper justification and report to be compiled in standard format of University of Mumbai.
- With the focus on the self-learning, innovation, addressing societal problems and entrepreneurship quality development within the students through the Mini Projects, it is preferable that a single project of appropriate level and quality to be carried out in two semesters by all the groups of the students. i.e. Mini Project 1 in semester III and IV. Similarly, Mini Project 2 in semesters V and VI.
- However, based on the individual students or group capability, with the mentor's recommendations, if
 the proposed Mini Project adhering to the qualitative aspects mentioned above gets completed in odd
 semester, then that group can be allowed to work on the extension of the Mini Project with suitable
 improvements/modifications or a completely new project idea in even semester. This policy can be
 adopted on case by case basis.

Guidelines for Assessment of Mini Project: Term Work

- The review/ progress monitoring committee shall be constituted by head of departments of each institute. The progress of mini project to be evaluated on continuous basis, minimum two reviews in each semester.
- In continuous assessment focus shall also be on each individual student, assessment based on individual's contribution in group activity, their understanding and response to questions.
- Distribution of Term work marks for both semesters shall be as below;
 - o Marks awarded by guide/supervisor based on log book : 10
 - o Marks awarded by review committee : 10
 - Quality of Project report : 05

Review/progress monitoring committee may consider following points for assessment based on either one year or half year project as mentioned in general guidelines.

One-year project:

- In first semester entire theoretical solution shall be ready, including components/system selection and cost analysis. Two reviews will be conducted based on presentation given by students group.
 - First shall be for finalisation of problem
 - Second shall be on finalisation of proposed solution of problem.
- In second semester expected work shall be procurement of component's/systems, building of working prototype, testing and validation of results based on work completed in an earlier semester.
 - First review is based on readiness of building working prototype to be conducted.
 - Second review shall be based on poster presentation cum demonstration of working model in last month of the said semester.

Half-year project:

- In this case in one semester students' group shall complete project in all aspects including,
 - o Identification of need/problem
 - o Proposed final solution
 - o Procurement of components/systems
 - o Building prototype and testing
 - Two reviews will be conducted for continuous assessment,
 - First shall be for finalisation of problem and proposed solution
 - Second shall be for implementation and testing of solution.

Assessment criteria of Mini Project.

Mini Project shall be assessed based on following criteria;

- 1. Quality of survey/ need identification
- 2. Clarity of Problem definition based on need.
- 3. Innovativeness in solutions
- 4. Feasibility of proposed problem solutions and selection of best solution
- 5. Cost effectiveness
- 6. Societal impact
- 7. Innovativeness
- 8. Cost effectiveness and Societal impact
- 9. Full functioning of working model as per stated requirements
- 10. Effective use of skill sets
- 11. Effective use of standard engineering norms
- 12. Contribution of an individual's as member or leader
- 13. Clarity in written and oral communication
- In **one year, project**, first semester evaluation may be based on first six criteria's and remaining may be used for second semester evaluation of performance of students in mini project.
- In case of **half year project** all criteria's in generic may be considered for evaluation of performance of students in mini project.

Guidelines for Assessment of Mini Project Practical/Oral Examination:

- Report should be prepared as per the guidelines issued by the University of Mumbai.
- Mini Project shall be assessed through a presentation and demonstration of working model by the student project group to a panel of Internal and External Examiners preferably from industry or research organisations having experience of more than five years approved by head of Institution.
- Students shall be motivated to publish a paper based on the work in Conferences/students competitions.

Mini Project shall be assessed based on following points;

- 1. Quality of problem and Clarity
- 2. Innovativeness in solutions
- 3. Cost effectiveness and Societal impact
- 4. Full functioning of working model as per stated requirements
- 5. Effective use of skill sets
- 6. Effective use of standard engineering norms
- 7. Contribution of an individual's as member or leader
- 8. Clarity in written and oral communication

Course Code	Course Name	Teaching S (Contact H		Cı	edits Assign	ed
	Course rame	Theory	Practical	Theory	Practical	Total
ITDO5011	Microcontroller Embedded Programming	03		03		03

				I	Examinat	tion Scheme	;		
				Theor	y		4		
Course Code	Course Name	Interi	nal Asses	sment	End Sem Exam	Exam Duration (in Hrs)	Term Work	Pract/ Oral	Total
		Test1	Test 2	Avg.					
ITDO5011	Microcontroller Embedded Programming	20	20	20	80	3			100

Sr. No.	Course Objectives
The course a	ims:
1	Conceptualize the architecture of embedded systems.
2	Study the basics of microcontroller 8051.
3	Elaborate on the concepts of microcontroller interfacing.
4	Understand the concepts of ARM architecture
5	Study the concepts of real-time operating system
6	Learn about various embedded platforms and their programming

Sr. No.	Course Outcomes	Cognitive levels of attainment as
		per Bloom's Taxonomy
On succes	sful completion, of course, learner/student will be able to:	
1	Introduce and discuss the embedded system concepts, architecture of embedded systems and understand the embedded development environments	L1, L2
2	Describe the architecture of 8051 microcontroller and write embedded programs for 8051Microcontroller	L2, L3
3	Illustrate the interfacing of peripherals with 8051 microcontroller and write programs	L2, L3
4	Understand and apply the concepts of ARM architecture	L2, L3
5	Explain and Demonstrate the open source RTOS	L3
6	Select the embedded platform and program it for real time application	L3, L4

Prerequisite: Computer Organization and Architecture, Operating System.

Sr. No.	Module	Detailed Content	Hours	CO Mapping
0	Prerequisite	Revision of microcomputer system terminologies, High level, difference between microprocessor and	02	
I	Introduction to Embedded systems	microcontroller, basics of operating System. Overview of Embedded System Architecture, Application areas, Categories of embedded systems, specialties of embedded systems. Recent trends in embedded systems. Brief introduction to embedded microcontroller cores CISC, RISC, ARM, DSP and SoC. Introduction to Embedded System Integrated Development Environments (IDEs) with examples. Self-learning Topics: Comparison of CISC & RISC, Case studies of Real Time Embedded Systems.	04	CO1
II	The Microcontroller Architecture and Programming of 8051	Introduction to 8051 Microcontroller, Architecture, Pin configuration, Memory Organization, Input /Output Ports, Counter and Timers, Serial communication, Interrupts. Addressing modes, Instruction set 8051 developing tools, Programming based on Arithmetic & Logical Operations, I/O parallel and serial ports, Timers & Counters, and ISR. Self-learning Topics: Writing 8051 programming in Embedded C	10	CO2
Ш	Interfacing with 8051Microcontr oller	Interfacing 8051 with peripherals: ADC, DAC, stepper motor. Interfacing 8051 with LED, LCD, keyboard, Temp sensor, etc. using assembly language. Self-learning Topics: Study of 8051 based GSM, Bluetooth and RS232 communication	04	CO3
IV	ARM 7 Architecture	Architectural inheritance, Detailed study of Programmer's model, ARM Development tools, Addressing modes, Instruction set: Data processing, Data Transfer, Control flow. Pipelining, Writing simple assembly language programs.	07	CO4

		Brief introduction to exceptions and interrupts handling.		
		Self-learning Topics: Writing ARM programs in Embedded C and Python for sensor application		
		Basics of RTOS: Real-time concepts, Hard Real time and Soft Real-time, differences between general purpose OS & RTOS,		
V	Open source RTOS Real Time system concept	Basic architecture of an RTOS, scheduling systems, Inter-process-communication using pipes and mailboxes, performance matrix in scheduling models, interrupt management in RTOS environment, RTOS comparative study. ucos2 for real time embedded system demonstrate one case study: Case study of automobile	0 7	CO5
	with embedded OS	RTOS issues in multitasking –selecting a Real Time Operating System	-	
		Self-learning Topics: Inter-process-communication using semaphore, and Mutex, RTOS simple programming using ucos2		
		Overview of various Embedded hardware Platforms: Architecture of Arduino,, Basic Arduino programming using Arduino IDE and Arduino libraries for interfacing of LCD and sensors such as Temperature (DHT11), Pressure, Humidity.		
VI	Introduction to Embedded Platforms	RaspberryPi (RPi-Functional Block diagram and its operation, GPIO pins, Features of RaspbianOS) Programming Arduino using python (pyserial or pyfirmata): blink.py Programming RaspberryPi GPIO using python: blink.py	05	CO6
		Self-learning Topics: Study of Arduino/ RaspberryPi using Thingspeak cloud platform and Blink app using Mobile.		

Textbooks:

- M. A. Mazidi, J. G. Mazidi, R. D., McKinlay," The 8051 microcontroller & Embedded systems Using Assembly and C", Pearson, 3rd edition
- Embedded / real time systems: concepts, design & programming, Black Book, Dr. K. V.
 K. K. Prasad, Dreamtech press, Reprint edition 2013
- 3 Shibu K. V., "Introduction to embedded systems", McGraw Hill

References:

- 1 Steve Furber, "ARM System on chip Architecture", Pearson, edition second
- 2 Laya B. Das, "Embedded systems an integrated approach", Pearson, Third impression, 2013
- 3 Embedded Systems, Architecture, program and Design by Rajkamal
- 4 Simon Monk," Raspberry Pi Cookbook", O'reilly
- Massimo Banzi, "Getting Started with Arduino: The Open Source Electronics Prototyping Platform (Make)", O'Reilly Media.
- 6 https://nptel.ac.in/courses/117/104/117104072/
- 7 https://www.coursera.org/learn/raspberry-pi-platform

Assessment:

Internal Assessment (IA) for 20 marks:

• IA will consist of Two Compulsory Internal Assessment Tests. Approximately 40% to 50% of syllabus content must be covered in First IA Test and remaining 40% to 50% of syllabus content must be covered in Second IA Test

> Question paper format

- Question Paper will comprise of a total of six questions each carrying 20 marksQ.1 will be compulsory and should cover maximum contents of the syllabus
- Remaining questions will be mixed in nature (part (a) and part (b) of each question must be from different modules. For example, if Q.2 has part (a) from Module 3 then part (b) must be from any other Module randomly selected from all the modules)
- A total of **four questions** need to be answered.



Course Code	Course Name	Teaching S (Contact H		Credits Assigned			
Course code	Course Nume	Theory	Practical	Theory	Practical	Total	
ITDO5012	Advance Data Management Technologies	03		03		03	

				Examination Scheme Theory						
Course Code	Course Code Course Name		Internal Assessment Se		End Sem Exam	Exam Duratio n (in Hrs)	Term Work	Pract / Oral	Total	
		Test1	Test 2	Avg.	1					
ITDO5012	Advance Data Management Technologies	20	20	20	80	3			100	

Sr. No.	Course Objectives
The course ain	ns:
1	To impart knowledge related to query processing and query optimization phases of a
	database management system.
2	To learn advanced techniques for data management and to overview emerging data
	models like Temporal, Mobile, and Spatial database.
3	To introduce advanced database models like distributed databases.
4	To create awareness of how enterprise can organize and analyze large amounts of data by
	creating a Data Warehouse.
5	To understand the process of data extraction, transformation and loading.
6	To understand the concept of Big data and NoSQL databases

Sr. No.	Course Outcomes:	Cognitive levels
		of attainment
		as per bloom's
		Taxonomy
1	Measure query costs and design alternate efficient paths for query	L1,L2
	execution.	
2	Apply sophisticated access protocols to control access to the database.	L1,L2,L3
3	Implement Distributed databases.	L1,L2,L3

4	Organize strategic data in an enterprise and build a data Warehouse.	L1,L2,L3
5	Analyse data using OLAP operations so as to take strategic decisions.	L1,L2,L3,L4
6	Design modern applications using NoSQL databases.	L1,L2,L3,L4
	databases.	

Prerequisite: Course on Database Management System

Sr. No.	Module	Detailed Content	Hours	CO Mapping
0	Prerequisite	Reviewing basic concepts of a Relational database, SQL concepts	02	
Ι	Query Processing and Optimization	Overview: Introduction, Query processing in DBMS, Steps of Query Processing, Measures of Query Cost Selection Operation, Sorting, Join Operation, Evaluation of Expressions. Query Optimization Overview, Goals of Query Optimization, Approaches of Query Optimization, Transformations of Relational Expression, Estimating Statistics of Expression Results Choice of Evaluation Plans. Self-learning Topics: Solve problems on query optimization.	06	CO1
П	Advanced Data Management Techniques	Advanced Database Access protocols: Discretionary Access Control Based on Granting and Revoking Privileges. Mandatory Access Control and Role-Based Access Control, Remote Database access protocol. Overview of Advanced Database Models like Mobile databases, Temporal databases, Spatial databases. Self-learning Topics: Learn Data Security concepts like Authentication, Authorization and encryption.	06	CO2
III	Distributed Databases	Introduction: Distributed Data Processing, Distributed Database System: Architecture, Types, Design Issues. Data Fragmentation, Allocation in distributed databases. Self-learning Topics: Query Optimization in Distributed Databases	04	CO3
IV	Data Warehousing, Dimensional Modelling and OLAP	The Need for Data Warehousing; Data Warehouse Defined; Is data warehouse still relevant in the age of big data, Features of a Data Warehouse; Data Warehouse Architecture-Enterprise or centralized, federated and multi tired architectures; Data Warehouse and Data Marts; Data Warehousing Design Strategies, Data modeling-Dimensional Model; The Star Schema; How Does a Query Execute? The Snowflake Schema; Fact Tables and Dimension Tables; Factless Fact Table;, Updates To Dimension Tables, Primary Keys, Surrogate Keys & Foreign Keys. What is business intelligence, use of BI, Tools used in BI, Need for Online Analytical Processing; OLAP Operations	09	CO4

		in a cube: Roll-up, Drill-down, Slice, Dice, Pivot; OLAP Architectures: MOLAP, ROLAP, DOLAP and HOLAP. Self-learning Topics: Explore life cycle of data warehouse development		
V	ETL Process	Challenges in ETL Functions; Data Extraction; Identification of Data Sources; Immediate Data Extraction, Deferred Data Extraction; Data Transformation: Tasks Involved in Data Transformation, Techniques of Data Loading Self-learning Topics: Find out various ETL tools for enterprise data management.	05	CO5
VI	Big data and NoSQL	Big data and NoSQL: Introduction, types and characteristics of big data, What is NoSQL, CAP theorem, BASE property, NoSQL data architecture patterns: Key-value stores, Graph stores, Column family stores, Document stores. Self-learning Topics: Google's Bigtable, Cassandra, MongoDB, Neo4j	07	CO6

Textbooks:

- Korth, Slberchatz, Sudarshan, :"Database System Concepts", 6th Edition, McGraw Hill 1
- Elmasri and Navathe, "Fundamentals of Database Systems", 6th Edition, PEARSON Education. 2
- Theraja Reema, "Data Warehousing", Oxford University Press. 3
- Raghu Ramakrishnan and Johannes Gehrke, "Database Management Systems" 3rd Edition -4 McGraw Hill

References:

- 1
- Paulraj Ponniah, "Data Warehousing: Fundamentals for IT Professionals", Wiley India. Ralph Kimball, Margy Ross, "The Data Warehouse Toolkit: The Definitive Guide to 2 Dimensional Modeling", 3rd Edition. Wiley India.
- Han, Kamber, "Data Mining Concepts and Techniques", Morgan Kaufmann 3nd Edition. 3
- 4 Peter Rob and Carlos Coronel, "Database Systems Design, Implementation and Management", Thomson Learning, 9th Edition.

Assessment:

Internal Assessment (IA) for 20 marks:

• IA will consist of Two Compulsory Internal Assessment Tests.

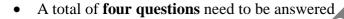
Approximately 40% to 50% of syllabus content must be covered in First IA

Test and remaining 40% to 50% of syllabus content must be covered in

Second IA Test

> Question paper format

- Question Paper will comprise of a total of six questions each carrying 20
 marksQ.1 will be compulsory and should cover maximum contents of the
 syllabus
- Remaining questions will be mixed in nature (part (a) and part (b) of each question must be from different modules. For example, if Q.2 has part (a) from Module 3 then part (b) must be from any other Module randomly selected from all the modules)





Course Code	Course Name	Sch	ching neme et Hours)	Credits Assigned		
		Theory	Practical	Theory	Practical	Total
ITDO5013	Computer Graphics & Multimedia System	03		03		03

				F	Examina	tion Scheme	2		
				Theor	y				
Course Code	Course Name	Internal Assessment			End Sem Duratio n (in Hrs) Exam Duratio N (in Hrs) Exam Duratio Work Oral			Total	
		Test1	Test 2	Avg.					
ITDO5013	Computer Graphics & Multimedia System	20	20	20	80				100

Sr.	Course Objectives
No.	
The	course aims:
1	To equip student with the fundamental knowledge and basic technical competence in the
	field of Computer Graphics.
2	To emphasize on understanding of Computer Graphics Algorithms.
3	To prepare the student for advanced areas in the field of Computer Graphics.
4	To introduce student for professional avenues in the field of Computer Graphics
5	To introduce students about basic fundamentals and key aspects of Multimedia system.
6	To equip the students for various techniques of Multimedia.

om's my
.3
.3
.3

Prerequisite: Basic knowledge of mathematics.

Sr. No.	Module	Detailed Content	Hours	CO Mapping
0	Prerequisite	Basic knowledge of mathematics		
I	Introduction	Definition and Representative uses of computer graphics, Overview of coordinate system, Definition of scan conversion, Raster scan & random scan displays, Architecture of raster graphicssystem with display processor, Architecture of random scan systems. Self-learning Topics:- study the working of some Raster scan display devices	02	CO1
II	Output Primitives	Scan conversions of point, line and circle: DDA algorithm and Brenham algorithm for line drawing, Midpoint algorithm for circle, Aliasing, Antialiasing techniques like Pre filtering and post filtering, super sampling, and pixel phasing. Filled Area Primitive: Scan line Polygon Fill algorithm, inside outside tests, Boundary Fill and Flood fill algorithm. Self-learning Topics:-Implementation of DDA and Bresenhams line algorithm for dotted line, dashed line, Dash-dot line etc.	08	CO2
III	Two Dimensional Transformations and Clipping	Basic 2D transformations:- Translation, Scaling, Rotation, Reflection. Matrix representation and Homogeneous Coordinates. Composite transformation. Viewing transformation pipeline and Window to Viewport coordinate transformation. Clipping operations: Point clipping, Line Clipping. Line clipping algorithms: Cohen- Sutherland, Liang-Barsky, Polygon Clipping Algorithms: Sutherland- Hodgeman, Weiler-Atherton. Self-learning Topics:-Implementation of 2D transformations like translation, rotation and scaling. Implementation of clipping algorithm.	09	CO3
IV	3D Transformation, curves and fractals	3D Transformations: Translation, Rotation, Scaling. Reflection, Composite transformations: Rotation about an arbitrary axis. Bezier Curve, B-Spline Curve.	06	CO4

		Fractal-Geometry: Fractal Dimension, Hilbert's curve, Koch Curve. Self-learning Topics:-Implementation of 3D transformations, Bezier curve, Koch curve.		
V	Introduction to Multimedia	Overview, Objects and Elements of Multimedia, Applications of Multimedia, Multimedia Systems Architecture – IMA, Workstation, Network, Types of Medium (Perception, Representation), Interaction Techniques	04	CO5
		Self-learning Topics:-Study the objects and elements of multimedia	1	
VI	Digital Image, audio & video	Digital Image Representation (2D format, resolution) Types of Images (monochrome, gray, color), File formats: JPG. Compression Techniques: fundamentals (coding, inter pixel and psychovisual redundancies). Types – lossless and lossy Compression, Lossless Compression Algorithms—Shannon-Fano, Lossy Compression Algorithm – JPEG Digital Audio Basic Sound Concepts: computer representation of sound File Formats – WAV Digital Video Digitization of Video, types of video signals (component, composite and S-video). File Formats: MPEG Video Self-learning Topics:-Implementation of compression algorithms, Analysis of Digital audio and digital video file formats.	10	CO6

Text Books:

- 1 Hearn & Baker, "Computer Graphics C version", 2nd Edition, Pearson Publication
- James D. Foley, Andries van Dam, Steven K Feiner, John F. Hughes, "Computer Graphics Principles and Practice in C", 2ndEdition, Pearson Publication
- Rajesh K. Maurya, "Computer Graphics", Wiley India Publication.
- 4 Multimedia System Design, Prabhat K. Andleigh& Kiran Thakrar, PHI
- 5 Fundamentals of Multimedia, Ze-Nian Li & Mark S. Drew, PHI.

References:

- D. Rogers, "Procedural Elements for Computer Graphics", Tata McGraw-Hill Publications.
- 2 Samit Bhattacharya, "Computer Graphics", Oxford Publication
- Multimedia Communication Systems: Techniques, Standards & Networks, K. R. Rao, Zoran S. Bojkovic & Dragorad A. Milovanovic, TMH.
- 4 Multimedia Systems, K. Buford, PHI.

Sr.No	Online Resources
1	https://nptel.ac.in/courses/106/106/106106090/
2	https://nptel.ac.in/courses/106/103/106103224/
3	https://nptel.ac.in/courses/106/102/106102065/
4	https://onlinecourses.swayam2.ac.in/nou21_cs04/preview
<u>5</u>	https://nptel.ac.in/courses/117/105/117105083/

Assessment:

Internal Assessment (IA) for 20 marks:

• IA will consist of Two Compulsory Internal Assessment Tests. Approximately 40% to 50% of syllabus content must be covered in First IA Test and remaining 40% to 50% of syllabus content must be covered in Second IA Test.

Question paper format

- Question Paper will comprise of a total of six questions each carrying 20 marksQ.1 will be compulsory and should cover maximum contents of the syllabus
- Remaining questions will be mixed in nature (part (a) and part (b) of each question must be from different modules. For example, if Q.2 has part (a) from Module 3 then part (b) must be from any other Module randomly selected from all the modules)
- A total of four questions need to be answered

Course	Course Name	Sch	ching neme et Hours)	Credits Assigned			
Code		Theory	Practical	Theory	Practical	Total	
ITDO5014	Advanced Data structure and Analysis	03		03		03	

	Course Name	Examination Scheme							
				Theo					
Course Code		Internal Assessment			End Exam Sem Duration (in Hrs)		Term Pract / Work Oral		Total
		Test1	Test 2	Avg.		7			
ITDO5014	Advanced Data structure and Analysis	20	20	20	80	3	1		100

Sr.	Course Objectives
No.	
The	course aims:
1	To learn mathematical background for analysis of algorithm
2	To learn various advanced data structures.
3	To understand the different design approaches of algorithm.
4	To learn dynamic programming methods.
5	To understand the concept of pattern matching
6	To learn advanced algorithms.

Course Outcomes:

Sr. No.	Course Outcomes	Cognitive levels of attainment as per Bloom's Taxonomy
On s	uccessful completion, of course, learner/student will be able to:	
1	Understand the different methods for analysis of algorithms.	L1,L2
2	Choose an appropriate advanced data structure to solve a specific problem.	L1,L2
3	Apply an appropriate algorithmic design approach for a given problem.	L1,L2,L3
4	Apply the dynamic programming technique to solve a given problem.	L1,L2,L3
5	Select an appropriate pattern matching algorithm for a given application.	L1,L2,L3
6	Understand the concepts of Optimization, Approximation and Parallel	L1,L2
	computing algorithms.	

Prerequisite: Data structures and Analysis, Knowledge of Any Programming Language

Sr. No	Module	Detailed Content	Hours	CO Mapping
0	Prerequisite	Basic of Data structures and analysis and programming language.	02	-
I	Introduction	Fundamentals of the analysis of algorithms: Time and Space complexity, Asymptotic analysis and notation, average and worst-case analysis, Recurrences: The substitution method, Recursive tree method, Masters method. Self-learning Topics: Analysis of Time and space complexity of iterative and recursive algorithms	04	CO1
II	Advanced Data Structures	B/B+ tree, Red-Black Trees, Heap operations, Implementation of priority queue using heap, Topological Sort. Self-learning Topics: Implementation of Red-Black Tree and Heaps.	05	CO2
III	Divide and Conquer AND Greedy algorithms	Introduction to Divide and conquer, Analysis of Binary Search, Merge sort and Quick sort, Finding minimum and maximum algorithm. Introduction to Greedy Algorithms: Knapsack Problem, Job sequencing using deadlines, Optimal storage on tape, Optimal Merge Pattern, Analysis of all these algorithms and problem solving. Self-learning Topics: Implementation of minimum and maximum algorithm, Knapsack problem, Job sequencing using deadlines.	08	CO3
IV	Dynamic algorithms	Introduction to Dynamic Algorithms, all pair shortest path, 0/1 knapsack, travelling salesman problem, Matrix Chain Multiplication, Optimal binary search tree, Analysis of All algorithms and problem solving. Self-learning Topics: Implementation of All pair shortest path, 0/1 Knapsack and OBST.	06	CO4
V	String Matching	Introduction, the naïve string matching algorithm, Rabin Karp algorithm, Boyer Moore algorithm, Knuth- Morris-Pratt algorithm, Longest Common Subsequence (LCS), Analysis of All algorithms and problem solving. Self-learning Topics: Implementation of Robin Karp algorithm, KMP algorithm and LCS.	07	CO5

		Optimization Algorithms: Genetic algorithm(GA),		
		Approximation Algorithms: Vertex-cover problem,		
VI	Advanced Algorithms and NP	Parallel Computing Algorithms: Fast Fourier Transform,	07	CO6
	problems	Introduction to NP-Hard and NP-Complete Problems		
		Self-learning Topics: Implementation of Genetic		
		algorithm and Vertex-cover problem		

Textbooks:

- 1 Introduction to Algorithms, Cormen, Leiserson, Rivest, Stein, PHL
- 2 Algorithms: Design and Analysis, Harsh Bhasin, OXFORD.
- Fundamentals of Computer Algorithms, Horowitz, Sahani, Rajsekaran, Universities Press.
- 4 C and Data structures, Deshpande, Kakde, Dreamtech Press.

References:

- Data Structures and Algorithms in C++, Goodritch, Tamassia, Mount, WILEY.
- 2 Data Structures using C, Reema Thareja, OXFORD.
- Data Structures and Algorithm Analysis in C, Mark A. Weiss, Pearson.
- 4 Optimization Algorithms and Applications, By Rajesh Kumar Arora by Chapman and Hall

Online Resources

Sr.No	Website Links
1	https://nptel.ac.in/courses/106/106/106106131/
2	https://swayam.gov.in/nd1_noc19_cs47/preview
3	https://www.coursera.org/specializations/algorithms
4	https://www.mooc-list.com/tags/algorithms

Assessment:

Internal Assessment (IA) for 20 marks:

• IA will consist of Two Compulsory Internal Assessment Tests. Approximately 40% to 50% of syllabus content must be covered in First IA Test and remaining 40% to 50% of syllabus content must be covered in Second IA Test

> Question paper format

- Question Paper will comprise of a total of six questions each carrying 20 marks Q.1 will be compulsory and should cover maximum contents of the syllabus
- Remaining questions will be mixed in nature (part (a) and part (b) of each question must be from different modules. For example, if Q.2 has part (a) from Module 3 then part (b) must be from any other Module randomly selected from all the modules)
- A total of **four questions** need to be answered.

Program Structure for Third Year Information Technology

Semester V & VI UNIVERSITY OF MUMBAI

(With Effect from 2021-2022)

		S	emeste	er VI							
Course	Course Name		Teaching Scheme (Contact Hours)				Credits Assigned				
Code	Course maine	The	eory		Pract. Tut.		Prac	et.	Total		
ITC601	Data Mining & Business Intelligence	3	}			3	1-		3		
ITC602	Web X.0	3	3			3	1		3		
ITC603	Wireless Technology	3	3		-	3			3		
ITC604	AI and DS – 1	3	3		-	3			3		
ITDO601 X	Department Optional Course – 2	3	3			3			3		
ITL601	BI Lab			2			1		1		
ITL602	Web Lab			2			1		1		
ITL603	Sensor Lab			2			1		1		
ITL604	MAD & PWA Lab			2			1		1		
ITL605	DS using Python Skill based Lab			2			1		1		
ITM601	Mini Project – 2 B Based on ML		-	45	5		2		2		
	Total	l:	5	14	4	15	07		22		
		Examination Scheme									
				Theory	<i>r</i>		Term Work	Prac /oral	Total		
Course Code	Course Name	Interr	nal Asses	ssment	End Sem Exam	Exam. Duration (in Hrs)					
		Test1	Test2	Avg							
ITC601	Data Mining & Business Intelligence	20	20	20	80	3			100		
ITC602	Web X.0	20	20	20	80	3			100		
ITC603	Wireless Technology	20	20	20	80	3			100		
ITC604	AI and DS – 1	20	20	20	80	3			100		
ITDO601	Department Optional Course – 2	20	20	20	80	3			100		
ITL601	BI Lab						25	25	50		
		+	+	+	+			+	1		

25

25

25

25

25

25

50

50

50

ITL602

ITL603

ITL604

Web Lab


Sensor Lab

MAD & PWA Lab

ITL605	DS using Python Lab (SBL)	 			 25	25	50
ITM601	Mini Project – 2 B Based on ML	 			 25	25	50
Total		 	100	400	 150	150	800

\$ indicates work load of Learner (Not Faculty), for Mini-Project. Students can form groups with minimum 2(Two) and not more than 4(Four). Faculty Load: 1hour per week per four groups.

ITDO601X	Department Optional Course – 2
ITDO6011	Software Architecture
ITDO6012	Image Processing
ITDO6013	Green IT
ITDO6014	Ethical Hacking and Forensic



Course	Course Name	Teaching Scheme (Contact Hours)			Credits Assigned			
Code		Theory	Practical	Tutorial	Theory	Practical/ Oral	Tutorial	Total
ITC601	Data Mining & Business Intelligence	03			03			03

		Examination Scheme								
				Theo	, 1					
Course Code	Course Name	Internal Assessment			End Sem Exam	Exam Duration (in Hrs)	Duration Work Oral		Total	
		Test1	Test 2	Avg.						
ITC601	Data Mining & Business Intelligence	20	20	20	80	3			100	

Sr.	Course Objectives
No.	
The co	urse aims:
1	To introduce the concept of data warehouse data Mining as an important tool for enterprise data
	management and as a cutting-edge technology for building competitive advantage.
2	To enable students to effectively identify sources of data and process it for data mining.
3	To make students well versed in all data mining algorithms, methods of evaluation.
4	To impart knowledge of tools used for data mining
5	To provide knowledge on how to gather and analyze large sets of data to gain useful business
	understanding.
6	To impart skills that can enable students to approach business problems analytically identifying
	opportunities to derive business value from data.

Sr.	Course Outcomes	Cognitive levels
No.		of attainment as
		per Bloom's
		Taxonomy
On s	uccessful completion, of course, learner/student will be able to:	
1	Demonstrate an understanding of the importance of data warehousing and data mining	L1
	and the principles of business intelligence.	
2	Organize and prepare the data needed for data mining using pre preprocessing	L1,L2,L3
	techniques.	
3	Perform exploratory analysis of the data to be used for mining.	L1,L2,L3,L4
4	Implement the appropriate data mining methods like classification, clustering or	L1,L2,L3,L4,L5
	Frequent Pattern mining on large data sets.	
5	Define and apply metrics to measure the performance of various data mining	L1,L2,L3

	algorithms.	
6	Apply BI to solve practical problems: Analyze the problem domain, use the data collected in enterprise apply the appropriate data mining technique, interpret and visualize the results and provide decision support.	L1,L2,L3

Prerequisite: Database Management System

Sr. No.	Module	Detailed Content	Hours	CO Mapping
110.				Mapping
0	Prerequisite	Basic Knowledge of databases	01	-
I	Data Warehouse (DWH) Fundamentals with Introduction to Data Mining	DWH characteristics, Dimensional modeling: Star, Snowflakes, OLAP operation, OLTP vs OLAP Data Mining as a step in KDD, Kind of patterns to be mined, Technologies used, Data Mining applications. Self-learning Topics: Data Marts, Major issues in Data Mining.	04	CO1
II	Data Exploration and Data Preprocessing	Types of Attributes, Statistical Description of Data, Measuring Data Similarity and Dissimilarity. Why Preprocessing? Data Cleaning, Data Integration, Data Reduction: Attribute Subset Selection, Histograms, Clustering, Sampling, Data Cube aggregation, Data transformation and Data Discretization: Normalization, Binning, Histogram Analysis Self-learning Topics Data Visualization, Concept hierarchy generation	06	CO2, CO3
III	Classification	Basic Concepts; Classification methods: 1. Decision Tree Induction: Attribute Selection Measures, Tree pruning. 2. Bayesian Classification: Naïve Bayes Classifier. Prediction: Structure of regression models; Simple linear regression, Accuracy and Error measures, Precision, Recall, Holdout, Random Sampling, Cross Validation, Bootstrap, Introduction of Ensemble methods, Bagging, Boosting, AdaBoost and Random forest. Self-learning Topics: Multiple linear regression, logistic regression, Random forest, nearest neighbour classifier, SVM	08	CO4, CO5
IV	Clustering and Outlier Detection	Cluster Analysis: Basic Concepts; Partitioning Methods: K-Means, K Medoids; Hierarchical Methods: Agglomerative, Divisive, BIRCH; Density-Based Methods: DBSCAN. What are outliers? Types, Challenges; Outlier Detection Methods: Supervised, Semi Supervised,	08	CO4

		Unsupervised, Proximity based, Clustering Based.		
		Self-learning Topics Hierarchical methods: Chameleon, Density based methods: OPTICS, Grid based methods: STING, CLIQUE		
V	Frequent Pattern Mining	Basic Concepts: Market Basket Analysis, Frequent Itemset, Closed Itemset, and Association Rules; Frequent Itemset. Mining Methods: The Apriori Algorithm: Finding Frequent Itemset Using Candidate Generation, Generating Association Rules from Frequent Itemset, Improving the Efficiency of Apriori, A pattern growth approach for mining Frequent Itemset, Mining Frequent Itemset using vertical data formats; Introduction to Advance Pattern Mining: Mining	08	CO4, CO5
		Multilevel Association Rules and Multidimensional Association Rules. Self-learning Topics: Association Mining to Correlation Analysis, lift, Introduction to Constraint-Based Association Mining		
VI	Business Intelligence	What is BI? Business intelligence architectures; Definition of decision support system; Development of a business intelligence system using Data Mining for business Applications like Fraud Detection, Recommendation System Self-learning Topics: Clickstream Mining, Market Segmentation, Retail industry, Telecommunications industry, Banking & finance CRM, Epidemic prediction, Fake News Detection, Cyberbullying, Sentiment Analysis etc.	04	CO6

Text Books:

- 1. Han, Kamber, "Data Mining Concepts and Techniques", Morgan Kaufmann 3nd Edition.
- 2. P. N. Tan, M. Steinbach, Vipin Kumar, "Introduction to Data Mining", Pearson Education.
- 3. Paulraj Ponniah "Data Warehousing Fundamentals: A Comprehensive Guide for IT Professionals" Wiley Publications
- 4. Business Intelligence: Data Mining and Optimization for Decision Making by Carlo Vercellis, Wiley India Publications.
- 5. G. Shmueli, N.R. Patel, P.C. Bruce, "Data Mining for Business Intelligence: Concepts, Techniques, and Applications in Microsoft Office Excel with XLMiner", 2nd Edition, Wiley India.

References:

- 1. Michael Berry and Gordon Linoff "Data Mining Techniques", 2nd Edition Wiley Publications.
- 2. Michael Berry and Gordon Linoff "Mastering Data Mining- Art & science of CRM", Wiley Student Edition.
- 3. Vikram Pudi & Radha Krishna, "Data Mining", Oxford Higher Education.
- 4. Data Mining https://onlinecourses.nptel.ac.in/noc21_cs06/preview

Assessment:

Internal Assessment (IA) for 20 marks:

• IA will consist of Two Compulsory Internal Assessment Tests. Approximately 40% to 50% of syllabus content must be covered in First IA Test and remaining 40% to 50% of syllabus content must be covered in Second IA Test

> Question paper format

- Question Paper will comprise of a total of six questions each carrying 20 marksQ.1 will be compulsory and should cover maximum contents of the syllabus
- Remaining questions will be mixed in nature (part (a) and part (b) of each question must be from different modules. For example, if Q.2 has part (a) from Module 3 then part (b) must be from any other Module randomly selected from all the modules)
- A total of **four questions** need to be answered



Course	Course Name	Teaching Scheme (Contact Hours)			Credits Assigned			
Code		Theory	Practical	Tutorial	Theory	Practical/	Tutorial	Total
						Oral		
ITC602	Web X.0	03			03			03

		Examination Scheme								
				Theory						
Course Code	Course Name	Internal Assessment			End Sem Exam	Exam Duration (in Hrs)	Term Work	Pract / Oral	Total	
		Test1	Test 2	Avg.						
ITC602	Web X.0	20	20	20	80	3)		100	

Sr. No.	Course Objectives
The cours	V
1	To understand the digital evolution of web technology.
2	To learn Type Script and understand how to use it in web application.
3	To empower the use of AngularJS to create web applications that depend on the Model-View-Controller Architecture.
4	To gain expertise in a leading document-oriented NoSQL database, designed for speed, scalability, and developer agility using MongoDB.
5	To build web applications quickly and with less code using Flask framework.
6	To gain knowledge of Rich Internet Application Technologies.

Sr. No.	Course Outcomes	Cognitive
	y	levels of
		attainment as
		per Bloom's
		Taxonomy
On success	sful completion, of course, learner/student will be able to:	
1	Understand the basic concepts related to web analytics and semantic web.	L1, L2
2	Understand how TypeScript can help you eliminate bugs in your code and enable	L1, L2
	you to scale your code.	
3	Understand AngularJS framework and build dynamic, responsive single-page	L2, L3
	web applications.	
4	Apply MongoDB for frontend and backend connectivity using REST API.	L1, L2, L3
5	Apply Flask web development framework to build web applications with less	L1, L2, L3
	code.	

Prerequisite: Object Oriented Programming, Python Programming, HTML and CSS.

Sr. No.	Module	Detailed Content	Hours	CO Mapping
0	Prerequisite	HTML/HTML5 (Tags, Attributes and their properties), CSS/CSS3 (Types and Properties), Basics of Java Script, Python Programming	02	
I	Introduction to WebX.0	Evolution of WebX.0; Web Analytics 2.0: Introduction to Web Analytics, Web Analytics 2.0, Clickstream Analysis, Strategy to choose your web analytics tool, Measuring the success of a website; Web3.0 and Semantic Web: Characteristics of Semantic Web, Components of Semantic Web, Semantic Web Stack, N-Triples and Turtle, Ontology, RDF and SPARQL Self-learning Topics: Semantic Web Vs AI, SPARQL Vs	04	CO1
II	Type Script	SQL. Overview, TypeScript Internal Architecture, TypeScript Environment Setup, TypeScript Types, variables and operators, Decision Making and loops, TypeScript Functions, TypeScript Classes and Objects, TypeScript Modules Self-learning Topics: Javascript Vs TypeScript	06	CO2
III	Introduction to AngularJS	Overview of AngularJS, Need of AngularJS in real web sites, AngularJS modules, AngularJS built-in directives, AngularJS custom directives, AngularJS expressions, Angular JS Data Binding, AngularJS filters, AngularJS controllers, AngularJS scope, AngularJS dependency injection, Angular JS Services, Form Validation, Routing using ng-Route, ng-Repeat, ng-style, ng-view, Built-in Helper Functions, Using Angular JS with Typescript Self-learning Topics: MVC model, DOM model, Javascript functions and Error Handling	08	CO3
IV	MongoDB and Building REST API using MongoDB	MongoDB: Understanding MongoDB, MongoDB Data Types, Administering User Accounts, Configuring Access Control, Adding the MongoDB Driver to Node.js, Connecting to MongoDB from Node.js, Accessing and Manipulating Databases, Manipulating MongoDB Documents from Node.js, Accessing MongoDB from Node.js, Using Mongoose for Structured Schema and Validation. REST API: Examining the rules of REST APIs, Evaluating API patterns, Handling typical CRUD functions (create, read, update, delete), Using Express and Mongoose to interact with MongoDB, Testing API endpoints Self-learning Topics: MongoDB vs SQL DB	08	CO4
V	Flask	Introduction, Flask Environment Setup, App Routing, URL Building, Flask HTTP Methods, Flask Request Object, Flask cookies, File Uploading in Flask	06	CO5

		Self-learning Topics: Flask Vs Django		
VI	Rich Internet Application	AJAX: Introduction and Working Developing RIA using AJAX Techniques: CSS, HTML, DOM, XML HTTP Request, JavaScript, PHP, AJAX as	05	CO6
		REST Client Introduction to Open Source Frameworks and CMS for RIA: Django, Drupal, Joomla		
		Self-learning Topics : Applications of AJAX in Blogs, Wikis and RSS Feeds		

Text Books:

- 1. Boris Cherny, "Programming TypeScript- Making Your Javascript Application Scale", O'Reilly Media Inc.
- 2. Adam Bretz and Colin J. Ihrig, "Full Stack JavaScript Development with MEAN", SitePoint Pty. Ltd.
- 3. Simon Holmes Clive Harber, "Getting MEAN with Mongo, Express, Angular, and Node", Manning Publications.
- 4. Miguel Grinberg, "Flask Web Development: Developing Web Applications with Python", O'Reilly.
- 5. Dr. Deven Shah, "Advanced Internet Programming", StarEdu Solutions.

References:

- 1. Yakov Fain and Anton Moiseev, "TypeScript Quickly", Manning Publications.
- 2. Steve Fenton, "Pro TypeScript: Application Scale Javascript Development", Apress
- 3. Brad Dayley, Brendan Dayley, Caleb Dayley, "Node is, MongoDB and Angular Web Development: The definitive guide to using the MEAN stack to build web applications", 2nd Edition, Addison-Wesley Professional

Online References:

Sr. No.	Website Links
1.	https://www.nptel.ac.in
2.	https://swayam.gov.in
3.	https://www.coursera.org
4.	https://udemy.com

Assessment:

Internal Assessment (IA) for 20 marks:

• IA will consist of Two Compulsory Internal Assessment Tests. Approximately 40% to 50% of syllabus content must be covered in First IA Test and remaining 40% to 50% of syllabus content must be covered in Second IA Test

> Question paper format

- Question Paper will comprise of a total of six questions each carrying 20 marksQ.1 will be compulsory and should cover maximum contents of the syllabus
- **Remaining questions** will be **mixed in nature** (part (a) and part (b) of each question must be from different modules. For example, if Q.2 has part (a) from Module 3 then part (b) must be from any other Module randomly selected from all the modules)
- A total of **four questions** need to be answered

Course	Course Name	Teaching Scheme (Contact Hours)			Credits Assigned			
Code		Theory	Practical	Tutorial	Theory	Practical/ Oral	Tutorial	Total
ITC603	Wireless Technology	03			03			03

		Examination Scheme							
				Theo	, 1				
Course Code	Code Course Name		Internal Assessment		End Exam Sem Duration Exam (in Hrs)		Term Pract / Work Oral		Total
		Test1	Test 2	Avg.					
ITC603	Wireless Technology	20	20	20	80	3			100

Sr. No.	Course Objectives
The cours	se aims:
1	Discuss the Fundamentals of Wireless Communication.
2	Comprehend the Fundamental Principles of Wide Area Wireless Networking Technologies and their Applications.
3	Explain Wireless Metropolitan and Local Area Networks.
4	Describe Wireless Personal Area Networks and Ad hoc Networks
5	Learn and Analyze Wireless Network Security Standards.
6	Study the Design Considerations for Wireless Networks.

Sr. No.	Course Outcomes	Cognitive levels of attainment as per Bloom's Taxonomy			
On suc	ecessful completion, of course, learner/student will be able to:				
1	Describe the basic concepts of Wireless Network and Wireless	L1,L2			
	Generations.				
2	Demonstrate and Evaluate the various Wide Area Wireless Technologies.	L1,L2,L3, L4, L5			
3	Analyze the prevalent IEEE standards used for implementation of WLAN and WMAN Technologies	L1,L2,L3,L4			
4	Appraise the importance of WPAN, WSN and Ad-hoc Networks.	L1,L2,L3,L4,L5			
5	Analyze various Wireless Network Security Standards.	L1,L2,L3,L4			
6	Review the design considerations for deploying the Wireless Network Infrastructure.	L1,L2			

Prerequisite: Principle of Communication, Computer Network and Network Design, Computer Network Security.

Sr. No.	Module	Detailed Content	Hours	CO Mapping
0	Prerequisite	Digital Modulation Techniques – ASK, FSK, BPSK, QPSK; Electromagnetic Spectrum; Multiplexing Techniques – FDM, TDM, OFDM; OSI and TCP/IP Model; Need for Security, Types of Security Threats and Attacks.	02	
I	Fundamentals of Wireless Communication	Introduction to Wireless Communication - Advantages, Disadvantages and Applications; Multiple Access Techniques - FDMA, TDMA, CDMA, OFDMA; Spread Spectrum Techniques - DSSS, FHSS; Evolution of wireless generations - 1G to 5G (Based on technological differences and advancements); 5G – Key requirements and drivers of 5G systems, Use cases, Massive MIMO. Self-learning Topics: Modulation Techniques - QAM, MSK, GMSK	07	CO1
II	Wide Area Wireless Networks	Principle of Cellular Communication – Frequency Reuse concept, cluster size and system capacity, cochannel interference and signal quality; GSM – System Architecture, GSM Radio Subsystem, Frame Structure; GPRS and EDGE – System Architecture; UMTS – Network Architecture; CDMA 2000 – Network Architecture; LTE – Network Architecture; Overview of LoRa & LoRaWAN. Self-learning Topics:- IS-95	09	CO2
III	Wireless Metropolitan and Local Area Networks	IEEE 802.16 (WiMax) – Mesh mode, Physical and MAC layer; IEEE 802.11(Wi-Fi) – Architecture, Protocol Stack, Enhancements and Applications. Self-learning Topics:- WLL(Wireless Local Loop).	06	CO3
IV	Wireless Personal Area Networks and Ad hoc Networks	IEEE 802.15.1 (Bluetooth) – Piconet, Scatter net, Protocol Stack; IEEE 802.15.4 (ZigBee) – LR-WPAN Device Architecture, Protocol Stack; Wireless Sensor Network – Design Considerations, Issues and Challenges, WSN Architecture, Applications; Introduction of Ad hoc Networks – MANET and VANET – Characteristics, Applications, Advantages and Limitations; Over view of E-VANET(Electrical Vehicular AdHoc Networks).	08	CO4
V	Wireless Network Security	Self-learning Topics:- HR–WPAN (UWB) Security in GSM; UMTS Security; Bluetooth Security; WEP; WPA2. Self-learning Topics:- Study of Wireless Security Tools.	04	CO5

VI	Wireless Network	Cisco Unified Wireless Network; Designing	03	CO6
	Design	Wireless Networks with Lightweight Access Points		
	Considerations	and Wireless LAN Controllers.		
		Self-learning Topics:- Cisco Unified Wireless		
		Network Mobility Services.		

Text Books:

- 1. Wireless Communications, T.L. Singal, McGraw Hill Education.
- 2. Wireless Communications and Networking, Vijay Garg, Morgan Kaufmann Publishers.
- 3. Wireless Mobile Internet Security, 2nd Edition, Man Young Rhee, A John Wiley & Sons, Ltd., Publication.
- 4. 5G Outlook–Innovations and Applications, Ramjee Prasad, River Publishers Series in Communications.
- 5. Designing for Cisco Internetwork Solutions, 2nd Edition, CCDA, Diane Teare, Cisco Press.

Reference Books:

- 1. Cellular Communications: A Comprehensive and Practical Guide, Nishith Tripathi, Jeffery H Reed, Wiley.
- 2. Wireless Communications- Principles & Practice, Theodore S. Rappaport, Prentice Hall Series.
- 3. Wireless Communications and Networks", William Stallings, Pearson / Prentice Hall.
- 4. Adhoc & Sensor Networks Theory and Applications, Carlos de Morais Cordeiro, Dharma Prakash Agrawal, World Scientific, 2nd Edition.
- 5. Wireless Networks, Nicopolitidia, M S Obaidat, GI Papadimitriou, Wiley India (Student Edition, 2010).

Online References:

Sr. No.	Website/Reference link
1.	www.swayam.gov.in
2.	www.coursera.org
3.	https://doi.org/10.1007/978-3-642-17878-8_63
4.	https://doi.org/10.1007/978-3-642-54525-2_44
5.	https://lora-alliance.org/resource_hub/what-is-lorawan/
6.	https://doi.org/10.1007/s42835-021-00687-8

Assessment:

Internal Assessment (IA) for 20 marks:

• IA will consist of Two Compulsory Internal Assessment Tests. Approximately 40% to 50% of syllabus content must be covered in First IA Test and remaining 40% to 50% of syllabus content must be covered in Second IA Test

> Question paper format

- Question Paper will comprise of a total of six questions each carrying 20 marksQ.1 will be compulsory and should cover maximum contents of the syllabus
- **Remaining questions** will be **mixed in nature** (part (a) and part (b) of each question must be from different modules. For example, if Q.2 has part (a) from Module 3 then part (b) must be from any other Module randomly selected from all the modules)
- A total of **four questions** need to be answered

Course	Course Name		Teaching Scheme (Contact Hours)			Credits Assigned			
Code		Theory	Practical	Tutorial	Theory	Practical/ Tutoria		Total	
						Oral			
ITC604	AI and DS - 1	03			03			03	

	Course Name	Examination Scheme							
		Theory							
Course Code		Internal Assessment			End Exam Duration Exam (in Hrs) Term Work Oral			Total	
		Test1	Test 2	Avg.	7				
ITC604	AI and DS - 1	20	20	20	80	3			100

Sr. No.	Course Objectives		
The course aims:			
1	To introduce the students' with different issues involved in trying to define and simulate intelligence.		
2	To familiarize the students' with specific, well known Artificial Intelligence methods, algorithms and knowledge representation schemes.		
3	To introduce students' different techniques which will help them build simple intelligent systems based on AI/IA concepts.		
4	To introduce students to data science and problem solving with data science and statistics.		
5	To enable students to choose appropriately from a wider range of exploratory and inferential methods for analyzing data, and interpret the results contextually.		
6	To enable students to apply types of machine learning methods for real world problems.		

	Course outcomes.		
Sr. No.	Course Outcomes	Cognitive levels of attainment as per	
		Bloom's Taxonomy	
On successful completion, of course, learner/student will be able to:			
1	Develop a basic understanding of the building blocks of AI as presented in terms of intelligent agents.	L1	
2	Apply an appropriate problem-solving method and knowledge-representation scheme.	L1,L2,L3	
3	Develop an ability to analyze and formalize the problem (as a state space, graph, etc.). They will be able to evaluate and select the appropriate search method.	L1,L2,L3,L4	
4	Apply problem solving concepts with data science and will be able to tackle them from a statistical perspective.	L1,L2,L3	

5	Choose and apply appropriately from a wider range of exploratory and inferential methods for analyzing data and will be able to evaluate and interpret the results contextually.	L1,L2,L3
6	Understand and apply types of machine learning methods for real world	L1,L2, L3
	problems.	

Prerequisite:

- 1. Engineering Mathematics III (ITC301)
- 2. Data Structures and Analysis (ITC302)
- 3. Engineering Mathematics IV (ITC401)

Sr. No.	Module	Detailed Content	Hours	CO
		_		Mapping
0	Prerequisite	Nil	1	
I	Introduction to AI	Introduction: Introduction to AI, AI techniques, Problem Formulation. Intelligent Agents: Structure of Intelligent agents, Types of Agents, Agent Environments PEAS representation for an Agent. Self-Learning Topics: Identify application areas of AI	04	CO1
II	Search Techniques	Uninformed Search Techniques: Uniform cost search, Depth Limited Search, Iterative Deepening, Bidirectional search. Informed Search Methods: Heuristic functions, Best First Search, A*, Hill Climbing, Simulated Annealing. Constraint Satisfaction Problem Solving: Crypto-Arithmetic Problem, Water Jug, Graph Coloring. Adversarial Search: Game Playing, Min-Max Search, Alpha Beta Pruning. Comparing Different Techniques. Self-Learning Topics: IDA*, SMA*	09	CO2
III	Knowledge Representation using First Order Logic	Knowledge and Reasoning: A Knowledge Based Agent, WUMPUS WORLD Environment, Propositional Logic, First Order Predicate Logic, Forward and Backward Chaining, Resolution. Planning as an application of a knowledge based agent. Concepts of Partial Order planning, Hierarchical Planning and Conditional Planning. Self-Learning Topics: Representing real world problems as planning problems.	06	CO3
IV	Introduction to DS	Introduction and Evolution of Data Science, Data Science Vs. Business Analytics Vs. Big Data, Data Analytics, Lifecycle, Roles in Data Science Projects. Self-Learning Topics: Applications and Case Studies of Data Science in various Industries	04	CO4
V	Exploratory Data Analysis	Introduction to exploratory data analysis, Typical data formats. Types of EDA, Graphical/Non graphical Methods, Univariate/multivariate methods Correlation and covariance, Degree of freedom	08	CO5

	Statistical Methods for Evaluation including ANOVA. Self-Learning Topics: Implementation of graphical EDA methods.	
VI Introduction to	Introduction to Machine Learning, Types of Machine Learning: Supervised (Logistic Regression, Decision Tree, Support Vector Machine) and Unsupervised (K Means Clustering, Hierarchical Clustering, Association Rules) Issues in Machine learning, Application of Machine Learning Steps in developing a Machine Learning Application. Self-Learning Topics: Real world case studies on machine learning	8 CO6

- 1. Stuart Russell and Peter Norvig, Artificial Intelligence: A Modern Approach, 2nd Edition, Pearson Education.
- 2. Elaine Rich, Kevin Knight, Shivshankar B Nair, Artificial Intelligence, McGraw Hill, 3rd Edition.
- 3. Howard J. Seltman, Experimental Design and Analysis, Carnegie Mellon University, 2012/1.
- 4. Ethem Alpaydın, "Introduction to Machine Learning", MIT Press

References:

- 1. Deepak Khemani, A First Course in Artificial Intelligence, McGraw Hill Publication
- 2. George Lugar, AI-Structures and Strategies for Complex Problem Solving., 4/e, 2002, Pearson Education.
- 3. Data Science & Big Data Analytics, 1st Edition, 2015, EMC Education Services, Wiley. ISBN: 978-1118876138
- 4. Tom M.Mitchell "Machine Learning" McGraw Hill
- 5. Richard I. Levin, David S. Rubin "Statistics for Management" Pearson
- 6. Vivek Belhekar, "Statistics for Psychology using R" SAGE

Online References:

Sr. No.	Website/Reference link
1.	https://nptel.ac.in/noc/courses/noc19/SEM2/noc19-cs83/
2.	https://nptel.ac.in/courses/106/105/106105077/
3.	https://www.coursera.org/specializations/jhu-data-science
4.	https://www.coursera.org/learn/machine-learning
5.	https://www.udemy.com/course/statistics-for-data-science-and-business-analysis/

Assessment:

Internal Assessment (IA) for 20 marks:

• IA will consist of Two Compulsory Internal Assessment Tests. Approximately 40% to 50% of syllabus content must be covered in First IA Test and remaining 40% to 50% of syllabus content must be covered in Second IA Test

Question paper format

• Question Paper will comprise of a total of six questions each carrying 20 marksQ.1 will be compulsory and should cover maximum contents of the syllabus

- Remaining questions will be mixed in nature (part (a) and part (b) of each question must be from different modules. For example, if Q.2 has part (a) from Module 3 then part (b) must be from any other Module randomly selected from all the modules)
- A total of **four questions** need to be answered

Course	Course Name	Teaching S (Contact H		Credits Assigned		
Code	0001201(01220	Theory	Practical	Theory	Practical	Total
ITL601	Business Intelligence Lab		02		01	01

						nination Sch	eme		
				Theor	·y				
Course Code	Course Name	Intern	al Asses	ssment	End Sem Exam	Exam Duration (in Hrs)	Term Work	Pract / Oral	Total
		Test1	Test 2	Avg.					
ITL601	Business Intelligence Lab						25	25	50

Lab Objectives:

Sr. No.	Lab Objectives				
The Lab	experiments aims:				
1	To introduce the concept of data Mining as an important tool for enterprise data management and				
	as a cutting-edge technology for building competitive advantage				
2	To enable students to effectively identify sources of data and process it for data mining				
3	To make students well versed in all data mining algorithms, methods, and tools.				
4	To learn how to gather and analyze large sets of data to gain useful business understanding.				
5	To impart skills that can enable students to approach business problems analytically by				
	identifying opportunities to derive business value from data.				
6	To identify and compare the performance of business.				

Lab Outcomes:

Sr. No.	Lab Outcomes	Cognitive levels of attainment as per Bloom's Taxonomy		
On s	On successful completion, of course, learner/student will be able to:			
1	Identify sources of Data for mining and perform data exploration	L2		
2	Organize and prepare the data needed for data mining algorithms in terms of	L2		
	attributes and class inputs, training, validating, and testing files			
3	Implement the appropriate data mining methods like classification, clustering or	L3		
	association mining on large data sets using open-source tools like WEKA			

4	Implement various data mining algorithms from scratch using languages like Python/ Java etc.	L3
5	Evaluate and compare performance of some available BI packages	L3, L4
6	Apply BI to solve practical problems: Analyze the problem domain, use the data	L3, L4
	collected in enterprise apply the appropriate data mining technique, interpret and	
	visualize the results and provide decision support	

Prerequisite: Object oriented Concept, Java programming language, Python.

Hardware & Software Requirements:

Hardware Requirements	Software Requirements
PC i3 processor and above	Open source data mining and BI tools like
	WEKA, Rapid Miner, Pentaho

Sr.	Module	Detailed Content	Hours	LO
No.				Mapping
0	Prerequisite			
I	I	Tutorial on	02	LO 1
		a) Design Star and Snowflake Schema		
II	II	Implement using tools or languages like	04	LO 2
		JAVA/ python/R		
		a) Data Exploration		
III	III	b) Data preprocessing Implement and evaluate using languages like	06	LO4
111	111	JAVA/ python/R	00	LO4
		a) Classification Algorithms		
		b) Clustering Algorithms		
		c) Frequent Pattern Mining Algorithms		
IV	IV	Perform and evaluate using any open-source	04	LO3
		tools		
		a) Classification Algorithms		
		b) Clustering Algorithms		
X 7	77	c) Frequent Pattern Mining Algorithms	0.4	1.05
V	V	Detailed case study of any one BI tool such as	04	LO5
VI	VI	Pentaho, Tableau and QlikView Business Intelligence Mini Project: Each	06	LO6
V I	WI .	group assigned one new case study for this	VV	LOO
		A BI report must be prepared outlining the		
	•	following steps:		
		a) Problem definition, identifying which data		
		mining task is needed		
		b) Identify and use a standard data mining		
		dataset available for the problem. Some		
		links for data mining datasets are: WEKA,		
		Kaggle, KDD cup, Data Mining Cup, UCI		
		Machine Learning Repository etc.		
		c) Implement appropriate data mining algorithm		
		d) Interpret and visualize the results		
		dy interpret and visualize the results		

e) Provide clearly the BI decision that is to	
be taken as a result of mining	

- 1. Han, Kamber, "Data Mining Concepts and Techniques", Morgan Kaufmann 3nd Edition.
- 2. G. Shmueli, N.R. Patel, P.C. Bruce, "Data Mining for Business Intelligence: Concepts, Techniques, and Applications in Microsoft Office Excel with XLMiner", 1st Edition, Wiley India.
- 3. Paulraj Ponniah "Data Warehousing Fundamentals: A Comprehensive Guide for IT Professionals" Wiley Publications

References:

- 1. P. N. Tan, M. Steinbach, Vipin Kumar, "Introduction to Data Mining", Pearson Education
- 2. WEKA, RapidMiner Pentaho resources from the Web.
- 3. https://www.kaggle.com/learn/overview
- 4. Python for Data Science https://onlinecourses.nptel.ac.in/noc21 cs33/preview

Term Work: Term Work shall consist of at least 10 racticals based on the above list. Also Term work Journal must include at least 2 assignments.

Term Work Marks: 25 Marks (Total marks) = 10 Marks (Experiment) + 10 Marks (Mini Project) + 5 Marks (Attendance)

Oral Exam: An Oral exam will be held based on the above syllabus.



Course	Course Name	Teaching S (Contact H		Credits Assigned		
Code		Theory	Practical	Theory	Practical	Total
ITL602	Web Lab		02		01	01

					Examination Scheme				
		Theor			y				
Course Code	Course Name	Internal Assessment		End Sem Exam	Duration Work		Pract / Oral	Total	
		Test1	Test 2	Avg.					
ITL602	Web Lab						25	25	50

Lab Objectives:

Sr. No.	Lab Objectives
The Lab exp	periments aims:
1	Open Source Tools for Web Analytics and Semantic Web.
2	Programming in TypeScript for designing Web Applications.
3	AngularJS Framework for Single Page Web Applications.
4	AJAX for Rich Internet Applications.
5	REST API and MongoDB for Frontend and Backend Connectivity.
6	Flask Framework for building web applications.

Lab Outcomes:

Sr. No.	Lab Outcomes	Cognitive Levels of Attainment as per Bloom's Taxanomy
On successful c	ompletion, of course, learner/student will be able to:	
1	Understand open source tools for web analytics and semantic web apps development and deployment.	L1, L2
2	Understand the basic concepts of TypeScript for designing web applications.	L1, L2, L3
3	Implement Single Page Applications using AngularJS Framework.	L1, L2, L3

4	Develop Rich Internet Applications using AJAX.	L1, L2, L3
5	Create REST Web services using MongoDB.	L1, L2, L3, L4
6	Design web applications using Flask.	L1, L2, L3, L4

Prerequisite: HTML/HTML5, CSS/CSS3, JavaScript, Python

Hardware & Software requirements:

Hardware Specifications	Software Specifications
PC with following Configuration	Angular IDE, Visual Studio Code, Notepad++,
1. Intel Core i3/i5/i7	Python Editors, MySQL, XAMPP, MongoDB,
2. 4 GB RAM	JDK
3. 500 GB Hard disk	

Sr.	Module	Detailed Content	Hours	LO Manning
No.				Mapping
I	Web Analytics & Semantic Web	 Study Any 1 tool in each Study web analytics using open source tools like Matomo, Open Web Analytics, AWStats, Countly, Plausible. Study Semantic Web Open Source Tools like Apache TinkerPop, RDFLib, Apache Jena, Protégé, Sesame. 	02	LO1
II	TypeScript	Perform Any 3 from the following 1. Small code snippets for programs like Hello World, Calculator using TypeScript. 2. Inheritance example using TypeScript 3. Access Modifiers example using TypeScript 4. Building a Simple Website with TypeScript	04	LO2
III	AngularJS	Perform Any 2 from the following 1. Create a simple HTML "Hello World" Project using AngularJS Framework and apply ng-controller, ng-model and expressions. 2. Events and Validations in AngularJS. (Create functions and add events, adding HTML validators, using \$valid property of Angular, etc.) 3. Create an application for like Students Record using AngularJS	06	LO3
IV	Rich Internet Application using AJAX	Perform Any 3 from the following 1. Write a JavaScript program for a AJAX. 2. Write a program to use AJAX for user validation using and to show the result on the same page below the submit button.	06	LO4

		3. Design and develop small web application using AJAX, HTML and JSP.		
V	MongoDB and Building REST API using MongoDB	Perform Any 1 from the following 1. Build a RESTful API using MongoDB. 2. Build a TypeScript REST API using MongoDB. MongoDB.	04	LO5
VI	Flask	Perform Any 3 from the following 1. Design Feedback Form using Flask. 2. Design Weather App using Flask. 3. Design Portfolio Website using Flask. 4. Create a complete Machine learning web application using React and Flask.	04	LO6

- **1.** John Hebeler, Matthew Fisher, Ryan Blace, Andrew Perez-Lopez, "Semantic Web Programming", Wiley Publishing, Inc, 1st Edition, 2009.
- **2.** Boris Cherny, "Programming TypeScript- Making Your Javascript Application Scale", O'Reilly Media Inc., 2019 Edition.
- **3.** Adam Bretz and Colin J. Ihrig, "Full Stack JavaScript Development with MEAN", SitePoint Pty. Ltd., 2015 Edition.
- **4.** Simon Holmes Clive Harber, "Getting MEAN with Mongo, Express, Angular, and Node", Manning Publications, 2019 Edition.
- 5. Dr. Deven Shah, "Advanced Internet Programming", StarEdu Solutions, 2019 Edition.
- **6.** Miguel Grinberg, "Flask Web Development: Developing Web Applications with Python", O'Reilly, 2018 Edition.

References:

- 1. John Davies, Rudi Studer and Paul Warren, "Semantic Web Technologies Trends and Research in Ontology-based Systems", Wiley, 2006 Edition.
- 2. Yakov Fain and Anton Moiseev, "TypeScript Quickly", Manning Publications, 2020 Edition.
- 3. Steve Fenton, "Pro TypeScript: Application Scale Javascript Development", Apress, 2014 Edition.
- **4.** Brad Dayley, Brendan Dayley, Caleb Dayley, "Node.js, MongoDB and Angular Web Development: The definitive guide to using the MEAN stack to build web applications", 2nd Edition, Addison-Wesley Professional, 2018 Edition.

Term Work:

Term Work shall consist of at least 10 to 12 practical's based on the above list. Also Term Work Journal must include at least 2 assignments.

Term Work Marks:

25 Marks (Total marks) = 15 Marks (Experiment) + 5 Marks (Assignments) + 5 Marks (Attendance) **Oral Exam:** An Oral exam will be held based on the above syllabus.

Course	Course Name	Teaching Scheme (Contact Hours)		Credits Assigned		
Code		Theory	Practical	Theory	Practical .	Total
ITL603	Sensor Lab		02		01	01

		Examination Scheme				
		Theory				
Course Code	Course Name	Internal Assessment End Sem Duration (in Hrs) Term Work Pract / Oral Total				
		Test1 Test 2 Avg.				
ITL603	Sensor Lab	25 25 50				

Lab Objectives:

Sr. No.	Lab Objectives
The Lab ex	xperiments aims:
1	Learn various communication technologies, Microcontroller boards and sensors.
2	Design the problem solution as per the requirement analysis done using sensors and technologies.
3	Study the basic concepts of programming/sensors/ emulators.
4	Design and implement the mini project intended solution for project based earning.
5	Build, test and report the mini project successfully.
6	Improve the team building, communication and management skills of the students.

Lab Outcomes:

Sr. No.	Lab Outcomes	Cognitive Levels of Attainment as per Bloom's Taxanomy			
On succes	On successful completion, of course, learner/student will be able to:				
1	Differentiate between various wireless communication technologies based on	L1,L2			
	the range of communication, cost, propagation delay, power and throughput.				

2	Conduct a literature survey of sensors used in real world wireless	L1,L2
	applications.	
3	Demonstrate the simulation of WSN using the Network Simulators (Contiki/	L1,L2,L3
	Tinker CAD/ Cup carbon etc).	
4	Demonstrate and build the project successfully by hardware/sensor	L1,L2,L3
	requirements, coding, emulating and testing	
5	Report and present the findings of the study conducted in the preferred	L1,L2,L3
	domain.	
6	Demonstrate the ability to work in teams and manage the conduct of the	L1,L2,L3
	research study.	

Prerequisite: Computer Networks, Microprocessor Lab.

Hardware & Software requirements:

Hardware Specifications:	Software Specifications:
1.Laptop/ PC with minimum 2GB RAM and 500 GB Hard disk drive.	Windows or Linux Desktop OS Arduino IDE
2. Sensors –DHT11/22, PIR, MQ2/MQ3, HC-SR04, Moisture sensor, Arduino Uno/Mega board, RPi Board	2.XCTU configuration and test utility software
3. Wireless Radio Modules- Zigbee RF module, Bluetooth	3. CupCarbon IOT simulator4. Tinkercad Simulation Software
Module (HC-05), Mobile Phone with Bluetooth antenna 4. Others-Breadboard, wires, power supplies, USB cables,	5. Contiki/Cooja
buzzers, LEDs, LCDs.	6. Internet connection

Guidelines

A. Students should perform the following experiments:

Sr. No.	Module	Detailed Content	Hours	LO Mapping			
0	Prerequisite	Introduction to 8086, 8051 and Python programming	02				
I	Review of Wireless Communication Technologies	Study of various wireless communication technologies like IEEE 802.15.1, IEEE 802.15.4 and IEEE 802.11. Mini Project: Allocation of the groups	02	LO1			
II	Sensors and their Interfacing	Study of various types of sensors and display devices (eg. DHT-11/22, HC-SR04, MFRC 522, PIR Sensor) and demonstration of their interfacing using Arduino/ Raspberry pi. Mini Project: Topic selection	02	LO2			
III	Wireless Communication tools	Installation and testing the simulation tools (eg. TinkerCad/Cupcarbon/ContikiCooja). Mini Project: Topic validation and finalizing software and Hardware requirement.	02	LO3			
IV	Implementation of Wireless Technologies	Study of interfacing of Arduino/Raspberry pi with Wireless Technologies (eg. HC-05, XBee S2C by	02	LO4			

		Digi, ESP controller).		
		Mini Project: Hardware procurement		
V	Remote Access	Study of interface using Mobile/Web to publish or remotely access the data on the Internet. Mini Project: Study of remote access technologies with respect to the selected project.	02	LO4
VI	Mini Project	Implementation of the Mini Project: 1. Design, configure, testing the Mini Project. 2. Report submission as per the guidelines.	14	LO4,LO5 ,LO6

B. Mini project

- 1. Students should carry out hardware based mini-project in a group of three/four students with a subject In charge/ mini project mentor associated with each group.
- 2. The group should meet with the concerned faculty during laboratory hours and the progress of work discussed must be documented.
- 3. Each group should perform a detailed literature survey and formulate a problem statement.
- 4. Each group will identify the hardware and software requirement for their defined mini project problem statement.
- 5. Design, configure and test their own circuit board.
- 5. Interface using Mobile/Web to publish or remotely access the data on the Internet.
- 6. A detailed report is to be prepared as per guidelines.
- 7. Each group may present their work in various project competitions and paper presentations

C. Documentation of the Mini Project

The Mini Project Report can be made on following lines:

- 1. Abstract
- 2. Contents
- 3. List of figures and tables
- 4. Chapter-1 (Introduction, Literature survey, Problem definition, Objectives, Proposed Solution, Wireless Technology used)
- 5. Chapter-2 (System design/Block diagram, Flow chart, Circuit/Interfacing diagram, Hardware and Software requirements, cost estimation)
- 6. Chapter-3 (Implementation snapshots/figures with explanation, code, future directions)
- 7. Chapter-4 (Conclusion)
- 8. References

Text Books:

- Fundamentals of Sensor Network Programming: Applications and Technology, S.
 Sitharama Iyengar, Nandan Parameshwaran, Vir V. Phoha, N. Balakrishnan, Chuka D. Okoye, Wiley Publications.
- 2. ContikiCooja User Guide.
- 3. Building Wireless Sensor Networks, Robert Faludi, O'Reilly Publications.

Reference Books:

- 1. Internet of Things (A Hands-on-Approach), Vijay Madisetti, ArshdeepBahga.
- 2. A comparative review of wireless sensor network mote technologies, IEEE paper 2009.
- 3. Wireless Sensor Networks-Technology, Protocols and Applications, KazemSohraby, Daniel Minoli and TaiebZnati, Wiley Publications.
- 4. Adhoc& Sensor Networks Theory and Applications, Carlos de MoraisCordeiro, Dharma Prakash Agrawal, World Scientific, 2nd Edition.

Online References:

Sr.	Website/Reference link
No.	
1.	https://www.digi.com/resources/documentation/digidocs/90001526/tasks/t_download_and_install_xct u.htm
2.	https://www.arduino.cc/en/software
3.	http://cupcarbon.com/

Term Work:

Term Work shall consist of Mini Project on above guidelines/syllabus. Also Term work must include at least 2 assignments and mini project report.

Term Work Marks: 25 Marks (Total marks) =15 Marks (Mini Project) + 5 Marks (Assignments) + 5 Marks (Attendance)

Oral Exam: An Oral exam will be held based on the Mini Project and Presentation.



Course	Course Name	Teaching S (Contact H		Credits Assigned			
Code		Theory	Practical	Theory	Practical	Total	
ITL604	MAD & PWA Lab		02		01	01	

		Examination Scheme							
			Т	'heory	y				
Course Code	Course Name	Inter	nal Assessme	ent	End Sem Exam	Exam Duration (in Hrs)	Term Work	Pract / Oral	Total
		Test1	Test 2	wg.					
ITL604	MAD & PWA Lab					l	25	25	50

Lab Objectives:

Sr. No.	Lab Objectives
The Lab	experiments aims:
1	Learn the basics of the Flutter framework.
2	Develop the App UI by incorporating widgets, layouts, gestures and animation
3	Create a production ready Flutter App by including files and firebase backend service.
4	Learn the Essential technologies, and Concepts of PWAs to get started as quickly and efficiently as possible
5	Develop responsive web applications by combining AJAX development techniques with the jQuery JavaScript library.
6	Understand how service workers operate and also learn to Test and Deploy PWA.

Lab Outcomes:

Sr. No.	Lab Outcomes	Cognitive levels of attainment as per Bloom's Taxonomy
On Com	pletion of the course the learner/student should be able to:	
1	Understand cross platform mobile application development using Flutter framework	L1, L2
2	Design and Develop interactive Flutter App by using widgets, layouts, gestures and animation	L3
3	Analyze and Build production ready Flutter App by incorporating backend services and deploying on Android / iOS	L3, L4
4	Understand various PWA frameworks and their requirements	L1, L2
5	Design and Develop a responsive User Interface by applying PWA Design techniques	L3
6	Develop and Analyse PWA Features and deploy it over app hosting solutions	L3, L4

Prerequisite: HTML/HTML5, CSS3, Javascript

Hardware & Software Requirements:

Software requirement:
IDV 9 and above Android studio Elettor CDV Angelon Is
JDK 8 and above, Android studio, Flutter SDK, AngularJs, React, Vue, PWA Builder, Google Chrome Browser, Github
account.
Internet Connection

Sr. No.	Module	Detailed Content	Hours	LO Mapping
I	Basics of Flutter Programming	Introduction of Flutter, Understanding Widget Lifecycle Events, Dart Basics, Widget Tree and Element Tree, Basics of Flutter installation, Flutter Hello World App.	02	LO1
II	Developing Flutter UI:Widgets, Layouts, Gestures, Animation	USING COMMON WIDGETS: SafeArea, Appbar, Column, Row, Container, Buttons, Text, Richtext,Form, Images and Icon. BUILDING LAYOUTS: high level view of layouts, Creating the layout, Types of layout widgets APPLYING GESTURES: Setting Up GestureDetector, Implementing the Draggable	06	LO2

		and Dragtagat Widgata Using the		=
		and Dragtarget Widgets, Using the		
		GestureDetector for Moving and Scaling ADDING ANIMATION TO AN APP :Using		
		Animated Container, Using Animated		
		<u> </u>		
		CrossFade, Using Animated Opacity, Using		
		Animation Controller, Using Staggered Animation		
		CREATING AN APP'S NAVIGATION:		
		Using the Navigator, Using the Named		
		Navigator Route, Using the Bottom		
		NavigationBar,Using the TabBar and TabBarView		
III	Cuantina		0.4	1.02
III	Creating Braduation Boody	Working with files: Including libraries in	04	LO3
	Production Ready	your Flutter app, Including a file with your app,		
	Apps	Reading/Writing to files, Using JSON.	 	
		Using Firebase with Flutter: Adding the		
		Firebase and Firestore Backend, Configuring the Firebase Project, Adding a Cloud Firestore		
		Database and Implementing Security		
		Testing and Deploying of Flutter		
		Application: Widget testing, Deploying Flutter		
		Apps on Android / iOS		
		Apps on Android / 105		
IV		Introduction to	02	LO4
	Introduction to	Progressive Web App		
	Progressive Web	 Why Progressive Web App 		
	App	 Characteristics of PWA 		
		 PWAs and Hybrid Apps vs. Mobile 		
		Apps		
		PWA Requirements: HTTPS, Service		
		Workers, and Web App Manifest		
		PWA framework tools		
		• Use cases		
V	Creating	Creating Responsive UI	06	LO5
'	Responsive UI	using JQuery Mobile /		LOS
	responsive of	Material UI / Angular UI		
		/ React UI		
		Understanding the concept of		
		responsive web design		
		Comparing responsive, fluid, and		
1		adaptive web		
		 keys to great Progressive Web App UX 		
		 Responsive Design – The Technicalities 		
	7	1 0		
		Flexible grid-based layout Flexible images and vides		
		• Flexible images and video		
		• Smart use of CSS splitting the website		
1		behavior (media queries)	1	

VI	Web App Manifest	Web App Manifest:	06	LO6
	& Service Workers	Understand the basic		
		format and workings of the		
		Web App Manifest file.		
		 Using an App Manifest to Make your App 		
		Installable		
		 Understanding App Manifest Properties 		
		 Simulating the Web App on an Emulator 		
		 Installing the Web App - Prerequisites 		
		 Understanding manifest.json 		
		Service Workers: Making		
		PWAs work offline with		
		Service workers		
		 Introduction to Service Workers 		
		 Service Workers Lifecycle (Registration, 		
		Installation and Activation)		
		 Implement Service Workers Features 		
		(Events)		Ť
		Handling cached content		
		• Enabling offline functionality		
		 Serving push notifications 		
		 Loading cached content for new users 		
		Background synchronization		
		 Using IndexedDB in the Service Worker 		
		• Geo-fencing		
		Deploy a PWA to GitHub Pages as a free		
		SSL enabled static app hosting solution.		
		 Initialising the PWA as a Git repo 		
		 Testing with Lighthouse 		
		 Deploying via GitHub Pages 		

- 1. Beginning Flutter a Hands-on Guide to App Development, Marco L. Napoli, Wiley, 2020.
- 2. Beginning App Development with Flutter: Create Cross-Platform Mobile Apps, By Rap Payne, 2019
- 3. Progressive Web Application Development by Example: Develop fast, reliable, and engaging user experiences for the web, Packt Publishing Limited ,2018
- 4. Building Progressive Web Apps,O'Reilly 2017
- 5. Progressive Web Apps with Angular: Create Responsive, Fast and Reliable PWAs Using Angular, Apress; 1st ed. edition (28 May 2019)

References:

- 1. Flutter in Action by Eric Windmill, MANING, 2019
- 2. Google Flutter Mobile Development Quick Start Guide. Packt, 2019
- 3. Learning Progressive Web Apps: Building Modern Web Apps Using Service Workers ,Addison-Wesley Professional, 2020

Online References:

Sr. No.	Website/Reference link
1.	https://flutter.dev/docs/reference/tutorials
2.	https://www.tutorialspoint.com/flutter/index.htm

3.	https://www.javatpoint.com/flutter
4.	https://www.tutorialspoint.com/jquery_mobile/jqm_panel_responsive.htm
5.	https://www.w3schools.com/css/css_rwd_intro.asp
6	https://developers.google.com/web/updates/2015/12/getting-started-pwa
7	https://www.w3schools.com/react/
8	https://angular.io/docs
9	https://flaviocopes.com/service-workers/
10	https://blog.logrocket.com/how-to-build-a-progressive-web-app-pwa-with-node-js/

List of Experiments.

- 1. To install and configure Flutter Environment.
- 2. To design Flutter UI by including common widgets.
- 3. To create an interactive Form using form widget
- 4. To design a layout of Flutter App using layout widgets
- 5. To include icons, images, charts in Flutter app
- 6. To apply navigation, routing and gestures in Flutter App
- 7. To Connect Flutter UI with fireBase database
- 8. To test and deploy production ready Flutter App on Android platform
- 9. To create a responsive User Interface using jQuery Mobile/ Material UI/ Angular UI/ React UI for Ecommerce application.
- 10. To write meta data of your Ecommerce PWA in a Web app manifest file to enable "add to homescreen feature".
- 11. To code and register a service worker, and complete the install and activation process for a new service worker for the E-commerce PWA.
- 12. To implement Service worker events like fetch, sync and push for E-commerce PWA.
- 13. To study and implement deployment of Ecommerce PWA to GitHub Pages.
- 14. To use google Lighthouse PWA Analysis Tool to test the PWA functioning.
- 15. To deploy an Ecommerce PWA using SSL enabled static hosting solution.

Assignment 1: MAD (Any one)

- 1. To Study basics of Dart language and design basic Flutter App
- 2. To include Files and JSON data in App
- 3. To build interactive App by including Flutter Gestures and Animations

Assignment 2: PWA (Any one)

- 1. To study the requirement for progressive web application for Ecommerce using the concept of service worker, Webapp Manifest and framework tools
- 2. To Design a wireframe for simple PWA for E-commerce website
- 3. Case study for successful real life implementation of PWA.

Term Work:

Term Work shall consist of at least 10 to 12 practical's based on the above list. Also Term Work Journal must include at least 2 assignments as mentioned in above syllabus.

Term Work Marks: 25 Marks (Total marks) = 15 Marks (Experiment) + 5 Marks (Assignments) + 5 Marks (Attendance)

Practical & Oral Exam: An Practical & Oral exam will be held based on the above syllabus.

Course	Course Name	Teaching S (Contact H			Credits As	ssigned
Code	Course I (unit	Theory	Practical	Theory	Practical	Total
ITL605	DS using Python Lab		02		01	01

					Exam	ination Sch	eme		
			Theory						
Course Code	Course Name	Intern	nal Assess	sment	End Sem Exam	Exam Duration (in Hrs)	Term Work	Pract \ Oral	Total
		Test1	Test 2	Avg.					
ITL605	DS using Python Lab						25	25	50

Lab Objectives:

Sr. No.	Lab Objectives				
The Lab	experiments aims:				
1	To know the fundamental concepts of data science and analytics				
2	To learn data collection, preprocessing and visualization techniques for data science				
3	To Understand and practice analytical methods for solving real life problems based on Statistical				
	analysis				
4	To learn various machine learning techniques to solve complex real-world problems				
5	To learn streaming and batch data processing using Apache Spark				
6	To map the elements of data science to perceive information				

Lab Outcomes:

Sr.	Lab Outcomes	Cognitive levels of
No.		attainment as per
		Bloom's
		Taxonomy
On suc	ccessful completion, of course, learner/student will be able to:	
1	Understand the concept of Data science process and associated terminologies	L1
	to solve real-world problems	
2	Analyze the data using different statistical techniques and visualize the	L1, L2, L3, L4
	outcome using different types of plots.	
3	Analyze and apply the supervised machine learning techniques like	L1,L2, L3, L4
	Classification, Regression or Support Vector Machine on data for building the	
	models of data and solve the problems.	
4	Apply the different unsupervised machine learning algorithms like Clustering,	L1, L2,L3
	Decision Trees, Random Forests or Association to solve the problems.	
5	Design and Build an application that performs exploratory data analysis using	L1,L2,L3,L4,L5,L6
	Apache Spark	
6	Design and develop a data science application that can have data acquisition,	L1,L2,L3,L4,L5,L6
	processing, visualization and statistical analysis methods with supported	
	machine learning technique to solve the real-world problem	

Prerequisite: Basics of Python programming and Database management system.

DETAILED SYLLABUS:

Sr. No.	Module	Detailed Content	Hours	LO Mappin
I	Introduction to Data Science and Data Processing using Pandas	i. Introduction, Benefits and uses of data science ii. Data Science tasks iii. Introduction to Pandas iv. Data preparation: Data cleansing, Data transformation, Combine/Merge /Join data, Data loading & preprocessing with pandas v. Data aggregation vi. Querying data in Pandas vii. Statistics with Pandas Data Frames viii. Working with categorical and text data ix. Data Indexing and Selection x. Handling Missing Data	04	LO1
II	Data Visualization and Statistics	 i. Visualization with Matplotlib and Seaborn ii. Plotting Line Plots, Bar Plots, Histograms Density Plots, Paths, 3Dplot, Stream plot, Logarithmic plots, Pie chart, Scatter Plots and Image visualization using Matplotlib iii. Plotting scatter plot, box plot, Violin plot, swarm plot, Heatmap, Bar Plot using seaborn iv. Introduction to scikit-learn and SciPy v. Statistics using python: Linear algebra, Eigen value, Eigen Vector, Determinant, Singular Value Decomposition, Integration, Correlation, Central Tendency, Variability, Hypothesis testing, Anova, ztest, t-test and chi-square test. 	04	LO2
III	Machine Learning	 i. What is Machine Learning? ii. Applications of Machine Learning; iii. Introduction to Supervised Learning iv. Overview of Regression v. Support Vector Machine vi. Classification algorithms 	05	LO3
IV	Unsupervised Learning	i. Introduction to Unsupervised Learning ii. Overview of Clustering iii. Decision Trees iv. Random Forests v. Association	05	LO4
V	Data analytics using Apache Spark	i. Introduction to Apache Sparkii. Architecture of Apache Sparkiii. Modes and componentsiv. Basics of PySpark	04	LO5
VI	Case Studies	i. Understanding the different data science phases used in selected case study ii. Implementation of Machine learning algorithm for selected case study	04	LO1, LO6

Text Books:

- 1. Jake VanderPlas, "Python Data Science Handbook", O'Reilly publication
- 2. Frank Kane, "Hands-On Data Science and Python Machine Learning", packt publication

3. M.T. Savaliya, R.K. Maurya, G.M.Magar, "Programming with Python", 2nd Edition, Sybgen Learning.

References:

- 1. Armando Fandango, "Python Data Analysis", Second Edition, Packt publication.
- 2. Alberto Boschetti, Luca Massaron, "Python Data Science Essentials Second Edition", Packt Publishing
- 3. Davy Cielen, Arno D. B. Meysman, Mohamed Ali, "Introducing Data Science", Manning Publications.

Online References:

Sr. No.	Website/Reference link
1.	https://www.w3schools.com/python/pandas/default.asp
2.	https://matplotlib.org/stable/gallery/index.html
3.	. https://seaborn.pydata.org/examples/index.html
4.	. https://docs.scipy.org/doc/scipy/reference/linalg.html#module-scipy.linalg
5.	https://scikit-learn.org/stable/auto_examples/index.html
6	https://www.tutorialspoint.com/scipy/scipy_integrate.htm\
7	https://machinelearningmastery.com/statistical-hypothesis-tests-in-python-cheat-sheet/
8	https://data-flair.training/blogs/data-science-project-ideas/

Suggested List of Experiments

For the following Experiments, use any available data set or download it from Kaggle/UCI or other repositories and use Python to solve each problem.

- 1. Data preparation using NumPy and Pandas
 - a. Derive an index field and add it to the data set.
 - b. Find out the missing values.
 - c. Obtain a listing of all records that are outliers according to the any field. Print out a listing of the 10 largest values for that field.
 - d. Do the following for the any field.
 - i. Standardize the variable.
 - ii. Identify how many outliers there are and identify the most extreme outlier.
- 2. Data Visualization / Exploratory Data Analysis for the selected data set using Matplotlib and Seaborn a. Create a bar graph, contingency table using any 2 variables.
 - b. Create normalized histogram.
 - c. Describe what this graphs and tables indicates?
- 3. Data Modeling
 - a. Partition the data set, for example 75% of the records are included in the training data set and 25% are included in the test data set. Use a bar graph to confirm your proportions.
 - b. Identify the total number of records in the training data set.
 - c. Validate your partition by performing a two-sample Z-test.
- 4. Implementation of Statistical Hypothesis Test using Scipy and Sci-kit learn [Any one]
 - 1. Normality Tests
 - 1. Shapiro-Wilk Test
 - 2. D'Agostino's K^2 Test
 - 3. Anderson-Darling Test
 - 2. Correlation Tests

- 1. Pearson's Correlation Coefficient
- 2. Spearman's Rank Correlation
- 3. Kendall's Rank Correlation
- 4. Chi-Squared Test
- 3. Stationary Tests
 - 1. Augmented Dickey-Fuller
 - 2. Kwiatkowski-Phillips-Schmidt-Shin
- 4. Parametric Statistical Hypothesis Tests
 - 1. Student's t-test
 - 2. Paired Student's t-test
 - 3. Analysis of Variance Test (ANOVA)
 - 4. Repeated Measures ANOVA Test
- 5. Nonparametric Statistical Hypothesis Tests
 - 1. Mann-Whitney U Test
 - 2. Wilcoxon Signed-Rank Test
 - 3. Kruskal-Wallis H Test
 - 4. Friedman Test

5. Regression Analysis

- a. Perform Logistic Regression to find out relation between variables.
- b. Apply regression Model techniques to predict the data on above dataset

6. Classification modelling

- a. Choose classifier for classification problem.
- b. Evaluate the performance of classifier.

7. Clustering

- a. Clustering algorithms for unsupervised classification.
- b. Plot the cluster data.
- 8. Using any machine learning techniques using available data set to develop a recommendation system.
- 9. Exploratory data analysis using Apache Spark and Pandas
- 10. Batch and Streamed Data Analysis using Spark
- 11. Implementation of Mini project based on following case study using Data science and Machine learning [Any one]

	List of Case Studies		
Fake News Detection	Road Lane Line Detection	Sentiment Analysis	
Detecting Parkinson's Disease	Brain Tumor Detection with	Leaf Disease Detection	
	Data Science		
Speech Emotion Recognition	Gender Detection and Age	Diabetic Retinopathy	
	prediction		
Uber Data Analysis	Driver Drowsiness detection	Chatbot Project	
Credit Card Fraud Detection	Movie/ Web Show	Customer Segmentation	
	Recommendation System	-	
Cancer Classification	Traffic Signs Recognition	Exploratory Data Analysis for	
	_	Housing price prediction	
Coronavirus visualizations	Visualizing climate change	Predictive policing	
Uber's pickup analysis	Earth Surface Temperature	Web traffic forecasting using	
-	Visualization	time series	

Pokemon Data Exploration	Impact of Climate Change on Global Food Supply	Used Car Price Estimator
Skin Cancer Image Detection	World University Rankings	and so on

Assignments:

- 1) Recent trends in Data science
- 2) Comparative analysis between Batch and Streamed data processing tools like Map-reduce, Apache spark, Apache Flink, Apache Samza, Apache Kafka and Apache Storm.

Term Work:

- Term work shall consist of at least 10 experiments and a case study.
- Journal must include 2 assignments.
- The final certification and acceptance of term work indicates that performance in laboratory work is satisfactory and minimum passing marks may be given in term work.
- The distribution of marks for term work shall be as follows:
- Laboratory work (Experiments) (15) Marks.
- Mini project (Implementation) (05) Marks.
- - TOTAL:....(25) Marks.

Oral examination will be based on Laboratory work, mini project and above syllabus.



Course Code	Course	Teaching (Contact			Credits Assigned			
	Name	Theory	Practical	Tutorial	Theory	Practical	Tutorial	Total
ITM601	Mini Project – 2 B Web Based on ML		04			02		02

Course	Course	Examination Scheme						
Code	Name	Theory Marks						
		Internal assessment		End	Toma Work	.Pract./Oral	Total	
		Test1	Test 2	Avg.	Sem. Exam	Term Work	Pract./Orar	Total
ITM601	Mini Project – 2 B Based on ML			-1		25	25	50

Course Objectives

- 5. To acquaint with the process of identifying the needs and converting it into the problem.
- 6. To familiarize the process of solving the problem in a group.
- 7. To acquaint with the process of applying basic engineering fundamentals to attempt solutions to the problems.
- 8. To inculcate the process of self-learning and research.

Course Outcome: Learner will be able to...

- 10. Identify problems based on societal /research needs.
- 11. Apply Knowledge and skill to solve societal problems in a group.
- 12. Develop interpersonal skills to work as member of a group or leader.
- 13. Draw the proper inferences from available results through theoretical/experimental/simulations.
- 14. Analyse the impact of solutions in societal and environmental context for sustainable development.
- 15. Use standard norms of engineering practices
- 16. Excel in written and oral communication.
- 17. Demonstrate capabilities of self-learning in a group, which leads to life long learning.
- 18. Demonstrate project management principles during project work.

Guidelines for Mini Project

- Students shall form a group of 3 to 4 students, while forming a group shall not be allowed less than three or more than four students, as it is a group activity.
- Students should do survey and identify needs, which shall be converted into problem statement for mini project in consultation with faculty supervisor/head of department/internal committee of faculties.
- Students hall submit implementation plan in the form of Gantt/PERT/CPM chart, which will cover weekly activity of mini project.
- A log book to be prepared by each group, wherein group can record weekly work progress, guide/supervisor can verify and record notes/comments.
- Faculty supervisor may give inputs to students during mini project activity;however, focus shall be on self-learning.
- Students in a group shall understand problem effectively, propose multiple solution and select best possible solution in consultation with guide/ supervisor.
- Students shall convert the best solution into working model using various components of their domain areas and demonstrate.

- The solution to be validated with proper justification and report to be compiled in standard format of University of Mumbai.
- With the focus on the self-learning, innovation, addressing societal problems and entrepreneurship quality development within the students through the Mini Projects, it is preferable that a single project of appropriate level and quality to be carried out in two semesters by all the groups of the students. i.e. Mini Project 1 in semester III and IV. Similarly, Mini Project 2 in semesters V and VI.
- However, based on the individual students or group capability, with the mentor's recommendations, if
 the proposed Mini Project adhering to the qualitative aspects mentioned above gets completed in odd
 semester, then that group can be allowed to work on the extension of the Mini Project with suitable
 improvements/modifications or a completely new project idea in even semester. This policy can be
 adopted on case by case basis.

Guidelines for Assessment of Mini Project: Term Work

- The review/ progress monitoring committee shall be constituted by head of departments of each institute. The progress of mini project to be evaluated on continuous basis, minimum two reviews in each semester.
- In continuous assessment focus shall also be on each individual student, assessment based on individual's contribution in group activity, their understanding and response to questions.
- Distribution of Term work marks for both semesters shall be as below;
 - o Marks awarded by guide/supervisor based on log book : 10
 - o Marks awarded by review committee : 10
 - Quality of Project report : 05

Review/progress monitoring committee may consider following points for assessment based on either one year or half year project as mentioned in general guidelines.

One-year project:

- In first semester entire theoretical solution shall be ready, including components/system selection and cost analysis. Two reviews will be conducted based on presentation given by students group.
 - First shall be for finalisation of problem
 - Second shall be on finalisation of proposed solution of problem.
- In second semester expected work shall be procurement of component's/systems, building of
 working prototype, testing and validation of results based on work completed in an earlier
 semester.
 - First review is based on readiness of building working prototype to be conducted.
 - Second review shall be based on poster presentation cum demonstration of working model in last month of the said semester.

Half-year project:

- In this case in one semester students' group shall complete project in all aspects including,
 - Identification of need/problem
 - 6 Proposed final solution
 - o Procurement of components/systems
 - o Building prototype and testing
- Two reviews will be conducted for continuous assessment,
 - First shall be for finalisation of problem and proposed solution
 - Second shall be for implementation and testing of solution.

Assessment criteria of Mini Project.

Mini Project shall be assessed based on following criteria;

- 14. Quality of survey/ need identification
- 15. Clarity of Problem definition based on need.

- 16. Innovativeness in solutions
- 17. Feasibility of proposed problem solutions and selection of best solution
- 18. Cost effectiveness
- 19. Societal impact
- 20. Innovativeness
- 21. Cost effectiveness and Societal impact
- 22. Full functioning of working model as per stated requirements
- 23. Effective use of skill sets
- 24. Effective use of standard engineering norms
- 25. Contribution of an individual's as member or leader
- 26. Clarity in written and oral communication
- In **one year, project**, first semester evaluation may be based on first six criteria's and remaining may be used for second semester evaluation of performance of students in mini project.
- In case of **half year project** all criteria's in generic may be **considered** for evaluation of performance of students in mini project.

Guidelines for Assessment of Mini Project Practical/Oral Examination:

- Report should be prepared as per the guidelines issued by the University of Mumbai.
- Mini Project shall be assessed through a presentation and demonstration of working model by the student project group to a panel of Internal and External Examiners preferably from industry or research organisations having experience of more than five years approved by head of Institution.
- Students shall be motivated to publish a paper based on the work in Conferences/students competitions.

Mini Project shall be assessed based on following points;

- 9. Quality of problem and Clarity
- 10. Innovativeness in solutions
- 11. Cost effectiveness and Societal impact
- 12. Full functioning of working model as per stated requirements
- 13. Effective use of skill sets
- 14. Effective use of standard engineering norms
- 15. Contribution of an individual's as member or leader
- 16. Clarity in written and oral communication

Course Code	Course Name	Teaching Scheme (Contact Hours)		Credits Assigned			
		Theory	Practical	Theory	Practical	Total	
ITDO6011	Software Architecture	03		03		03	

				Examination Scheme						
Course	Course		Theo	ory Marks						
Code	Name	Int	Internal assessment			Term	Practical	Oral	Total	
		Test	Test 2	Avg. of 2	Sem.	Work	Tractical	Orai	Total	
		1	1030 2	Tests	Exam					
ITDO601 1	Software Architecture	20	20	20	80		A I		100	

Course Objectives:

Sr. No.	Course Objectives
The cours	e aims:
1	To understand the importance of architecture in building effective, efficient, competitive software products.
2	To understand the need, design approaches for software architecture to bridge the dynamic requirements and implementation
3	To learn the design principles and to apply for large scale systems including distributed, network and heterogeneous systems
4	To understand principal design decisions governing the system.
5	To understand different notations used for capturing design decisions.
6	To understand different functional and non-functional properties of complex software systems.

Course Outcomes:

Sr. No.	Course Outcomes	Cognitive levels of attainment as per Bloom's Taxonomy
On succ	cessful completion, of course, learner/student will be able to:	Taxonomy
1	Understand the need of software architecture for sustainable dynamic systems.	L1
2	Have a sound knowledge on design principles and to apply for large scale systems.	L2
3	Apply functional and non-functional requirements	L1,L2,L3
4	Design architectures for distributed, network and heterogeneous systems	L1,L2,L3
5	Have good knowledge on service oriented and model driven architectures and the aspect-oriented architecture.	L1,L2, L3
6	Have a working knowledge to develop appropriate architectures through various case studies.	L1,L2, L3

Prerequisite: Software Engineering, Any Programming Language

Sr. No.	Module	Detailed Content	Hours	CO Mapping
0	Prerequisite	Software Engineering Concepts, Knowledge of Any programming Language	02	CO1
I	Basic Concepts and Architectures Design	Terminology, Models, Processes, Stakeholders, Design Process, Architectural Conceptions, Styles and architectural Patterns, Architectural conceptions in absences of experience, connectors, 4+1 view model of Architecture	07	CO1
		Self Learning Topics : Technical Paper "What is included in software architectur"		
II	Architectural Modeling and Analysis	Modeling Concepts, Ambiguity, Accuracy and Precisions, Complex Modeling, Evaluating Modeling Techniques, Specific Modeling Techniques, Analysis Goals, Scope of Analysis, Formality of Architectural Models, Types of Analysis, Level of Automation, System Stakeholders, Analysis Techniques Self Learning Topics: Technical Paper "Specification of Requirements and Software Architecture for the Customisation of Enterprise Software"	09	CO1, CO2
III	Implementation, Deployment and Mobility	Implementation Concepts, Existing Frameworks, Overview of Deployment and Mobility Challenges, Software Architecture and Deployment, Software Architecture and Mobility Self Learning Topics: Technical Paper"Application of Distributed System in Neuroscience: A Case Study of BCI Framework"	06	CO1, CO2
IV	Applied Architectures and Styles	Distributed and Network Architectures, Architectures for Network Based Applications, Decentralized Architectures, Service oriented Architectures and Web Services. Self Learning Topics: Technical Paper "Analysing the Behaviour of Distributed Software Architectures: a Case Study"	06	CO1, CO2, CO3
V	Designing for Non-Functional Properties	Efficiency, Complexity, Scalability and Heterogeneity, Adaptability, Dependability Self Learning Topics: Technical Paper "Threat-Modeling-in-Agile-Software-Development"	04	CO1,CO2, CO4, CO6
VI	Domain- Specific Software Engineering	Domain-Specific Software Engineering, Domain-Specific Architecture, Software Architects Roles Self Learning Topics: Research Paper "A Case Study of the Variability Consequences of the CQRS"	05	CO1,CO2, CO3

- 1. Software Architecture, Foundations, Theory, and Practise, Richard Taylor, Nenad Medvidovic, Eric M Dashofy, Wiley Student Edition.
- 2. The Art of Software Architecture: Design Methods and Techniques, Stephen T.Albin, Wiley India Private Limited.
- 3. Software Architecture in Practice by Len Bass, Paul Clements, Rick Kazman, Pearson

References:

- 1. DevOps A Software Architect's Perspective, Len Bass, Ingo Weber, Liming Zhu, Addison Wesley
- 2. Essentials of Software Architecture, Ion Gorton, Second Edition, Springer-verlag, 2011

Online Resources:

- 1. ArchStudio Software
- 2. https://www.coursera.org/learn/software-architecture
- 3. https://www.coursera.org/specializations/software-design-architecture
- 4. https://resources.sei.cmu.edu/library/asset-view.cfm?assetid=509483
- 5. http://infolab.stanford.edu/~backrub/google.html
- 6. https://web.njit.edu/~alexg/courses/cs345/OLD/F15/solutions/f3345f15.pdf

Assessment:

Internal Assessment (IA) for 20 marks:

• IA will consist of Two Compulsory Internal Assessment Tests. Approximately 40% to 50% of syllabus content must be covered in First IA Test and remaining 40% to 50% of syllabus content must be covered in Second IA Test

Question paper format

- Question Paper will comprise of a total of six questions each carrying 20 marksQ.1 will be compulsory and should cover maximum contents of the syllabus
- **Remaining questions** will be **mixed in nature** (part (a) and part (b) of each question must be from different modules. For example, if Q.2 has part (a) from Module 3 then part (b) must be from any other Module randomly selected from all the modules)
- A total of **four questions** need to be answered

Course Code	Course Name	Teaching Scheme (Contact Hours)		Credits Assigned			
		Theory	Practical	Theory	Practical	Total	
ITDO6012	Image Processing	03		03		03	

	Course Name	Examination Scheme							
Course		Theory Marks							Total
Course Code		Internal assessment			End	Term	Practical	Oral	
Code		Test1	Test 2	Avg.	Sem. Exam	Work	Practical	Orai	
ITDO6012	Image Processing	20	20	20	80			7	100

Course Objectives:

Sr. No.	Course Objectives
The cours	e aims:
1	Define image and its formation and debate about the roles of image processing in today's world and also introduce students to the major research domains in the field of image processing.
2	Describe point, mask and histogram processing units of image enhancements that can be applied on a given image for improving the quality of digital image required for an application.
3	Explain the forward and reverse discrete image transforms and discuss the selection of the image transform used for enhancement, compression, or representation and description.
4	Make students understand the impacts and effects of image compression techniques over a given bandwidth to learn how effectively storage and retrieval can be achieved using lossy and lossless compression methods.
5	Describe and demonstrate the proper procedure for segmenting images, and demonstrate how the image object can be described using image representation techniques.
6	Illustrate how to shape and reshape a given object in an image using morphological techniques over binary and gray scale images.

Course Outcomes:

Sr. No.	Course Outcomes	Cognitive					
		levels of attainment as					
		per Bloom's					
		Taxonomy					
On succes	sful completion, of course, learner/student will be able to:						
1	Define image and explain formation of image and recall its types and calculate	L1					
	image parameters by reading images using a programming language.						
2	Apply and differentiate point, mask and histogram processing techniques	L1,L2,L3					
	suitable for enhancing images required for an application.						
3	List and calculate discrete image transform coefficients and use it for	L1,L2, L3					
	enhancement, compression and representation.						
4	Compute compression ratio and fidelity criteria to evaluate and compare	L1,L2,L3, L4					
	method efficiency and classify compression techniques into lossless and lossy						
	methods.						
5	Apply the segmentation techniques to highlight and select the region of	L1,L2,L3					
	interest and determine and describe using chain code, shape number and						
	moments for representing objects in an image.						

6	Choose structuring elements and apply morphological operations to find a	L1,L2,L3
	suitable shape for an object in the image.	

Prerequisite: Digital Signal Processing.

Sr. No.	Module	Detailed Content	Hours	CO Mapping
0	Prerequisite	Digital Signal Processing, Matrix Multiplication.	01	Mapping
I	Introduction to Image Processing	Image Fundamentals: Image Definition, Steps and Components of Image Processing, Image Sensing and Acquisition, Image Sampling and Quantization. Relationship Between Pixels: Adjacency, Connectivity and Distance. Self-Learning Topics: Different Image File Formats and Types of noise in image.	04	CO1
II	Image Enhancement	Point Processing Techniques: Image Negative, Bit Plane Slicing, Gray Level Slicing, Contrast Stretching, Clipping, Thresholding, Dynamic Range Compression. Mask Processing Techniques: Filtering in Spatial Domain, Average Filter, Weighted Average Filter, Order Statistic Filter: Min, Max, Median Filter. Histogram Processing: Histogram Equalization and Specification. Self-Learning Topics: Application of Image Enhancement in Spatial Domain.	08	CO2
III	Image Transforms	Discrete Fourier Transform: Transform Pair, Transform Matrix, Properties. Filtering in Frequency Domain. Other Discrete Transforms: Discrete Cosine Transform, Discrete Hadamard Transform, Discrete Walsh, Transform, Discrete Haar Transform. Self-Learning Topics: Application of Transforms in Steganography and CBIR.	07	CO3
IV	Image Compression	Entropy, Redundancy and Types, Compression Ratio, Compression Methods. Lossless Compression: Run-Length Encoding, Huffman Coding, Arithmetic Coding, LZW Coding, Lossless Predictive coding. Lossy Compression: Fidelity Criterion, Improved Gray scale Quantization, Symbol-Based Coding, Bit-Plane Coding, Vector Quantization. Self-Learning Topics: DPCM, Block Transform Coding, JPEG compression.	07	CO4
V	Image Segmentation and Representation	Image Segmentation: Point, Line and Edge Detections Methods, Hough Transform, Graph Theoretic Method, Region Based Segmentation.	07	CO5

		 Image Representation: Chain Codes, Shape Number, Polygon Approximation, Statistical Moments. Self-Learning Topics: Fourier Descriptors, Otsu Thresholding, Application in Number Plate Recognition. 		
VI	Morphological Image Processing	Basic Morphological Methods: Erosion, Dilation, Opening, Closing, Hit-or-Miss Transformation. Advanced Morphological Methods: Skeletonization, Thinning, Thickening, Pruning, Boundary Extraction. Self-Learning Topics: Gray Scale Morphology: Erosion and Dilation.	05	CO6

- 1. Rafael C. Gonzalez and Richard E. Woods, "Digital Image Processing", Addison Wesley Publishing Company, 3e, 2007.
- 2. William K. Pratt, "Digital Image Processing", John Wiley, 4e, 2007.
- 3. S. Jayaraman, S. Esakkirajan and T. Veerakumar, "Digital Image Processing", MGH Publication, 2016.

References:

- 1. Rafael C. Gonzalez and Richard E. Woods, "Digital Image Processing using MATLAB," Pearson Education.
- 2. J. G. Proakis and D. G. Manolakis, "Digital Signal processing Principles, Algorithms and Applications," PHI Publications, 3e.
- 3. Anil K. Jain, "Fundamentals of Digital Image Processing," PHI, 1995.
- 4. Milan Sonka, "Digital Image Processing and Computer Vision," Thomson publication, Second Edition.2007.
- 5. Kenneth R. Castleman, "Digital Image Processing," PHI, 1996.
- 6. S. Sridhar, "Digital Image Processing," Oxford University Press, 2e, 2016.

Assessment:

Internal Assessment (IA) for 20 marks:

• IA will consist of Two Compulsory Internal Assessment Tests. Approximately 40% to 50% of syllabus content must be covered in First IA Test and remaining 40% to 50% of syllabus content must be covered in Second IA Test

> Question paper format

- Question Paper will comprise of a total of six questions each carrying 20 marksQ.1 will be compulsory and should cover maximum contents of the syllabus
- **Remaining questions** will be **mixed in nature** (part (a) and part (b) of each question must be from different modules. For example, if Q.2 has part (a) from Module 3 then part (b) must be from any other Module randomly selected from all the modules)
- A total of **four questions** need to be answered

Course Code	Course Name	Teaching Scheme (Contact Hours)		Cr	edits Assign	ed
		Theory	Practical	Theory	Practical	Total
ITDO6013	Green IT	03		03		03

		Examination Scheme							
Course Code	Course Name	Theory Internal assess		ry Marks essment	End	Term	Practical	Onel	Total
		Test1	Test 2	Avg.	Sem. Exam	Work	Fractical	Orai	Total
ITDO6013	Green IT	20	20	20	80				100

Course Objectives:

Sr. No.	Course Objectives
The cours	se aims:
1	To understand what Green IT is and How it can help improve environmental Sustainability
2	To understand the principles and practices of Green IT.
3	To understand how Green IT is adopted or deployed in enterprises.
4	To understand how data centres, cloud computing, storage systems, software and networks can be made greener.
5	To measure the Maturity of Sustainable ICT world.
6	To implement the concept of Green IT in Information Assurance in Communication and Social Media and all other commercial field.

Course Outcomes:

Sr.	Course Outcomes	Cognitive levels of
No.		attainment as per
		Bloom's
		Taxonomy
On su	accessful completion, of course, learner/student will be able to:	
1	Describe awareness among stakeholders and promote green agenda and green	L1
	initiatives in their working environments leading to green movement	
2	Identify IT Infrastructure Management and Green Data Centre Metrics for software	L1,L2
	development	
3	Recognize Objectives of Green Network Protocols for Data communication.	L1,L2
4	Use Green IT Strategies and metrics for ICT development.	L1,L2,L3
5	Illustrate various green IT services and its roles.	L1,L2
6	Use new career opportunities available in IT profession, audits and others with	L1,L2,L3
	special skills such as energy efficiency, ethical IT assets disposal, carbon footprint	
	estimation, reporting and development of green products, applications and	
	services.	

Prerequisite: Environmental Studies

Sr.	Module	Detailed Content	Hours	CO
No.				Mapping
0	Prerequisite	Environmental Studies	2	
I	Introduction	Environmental Impacts of IT, Holistic Approach to Greening IT, Green IT Standards and Eco-Labeling, Enterprise Green IT Strategy Hardware: Life Cycle of a Device or Hardware, Reuse, Recycle and Dispose Software: Introduction, Energy-Saving Software Techniques Self learning Topics: Evaluating and Measuring Software Impact to Platform Power	7	CO 1
II	Software development and data centers	Sustainable Software, Software Sustainability Attributes, Software Sustainability Metrics Data Centres and Associated Energy Challenges, Data Centre IT Infrastructure, Data Centre Facility Infrastructure: Implications for Energy Efficiency, Green Data Centre Metrics Self-learning Topics: Sustainable Software A Case Study, Data Centre Management Strategies: A Case Study	7	CO 1 CO 2
III	Data storage and communication	Storage Media Power Characteristics, Energy Management Techniques for Hard Disks Objectives of Green Network Protocols, Green Network Protocols and Standards Self learning Topics: System-Level Energy Management	6	CO 1 CO 3
IV	Information systems, green it strategy and metrics	Approaching Green IT Strategies, Business Drivers of Green IT Strategy Multilevel Sustainable Information, Sustainability Hierarchy Models, Product Level Information, Individual Level Information, Functional Level Information, Measuring the Maturity of Sustainable ICT: A Capability Maturity Framework for SICT, Defining the Scope and Goal, Capability Maturity Levels Self learning Topics: Business Dimensions for Green IT Transformation	6	CO 1 CO 4
V	Green IT services and roles	Factors Driving the Development of Sustainable IT, Sustainable IT Services (SITS), SITS Strategic Framework Organizational and Enterprise Greening, Information Systems in Greening Enterprises, Greening the Enterprise: IT Usage and Hardware Self learning Topics: Inter-organizational Enterprise Activities and Green Issues, Enablers and Making the Case for IT and the Green Enterprise	6	CO 1 CO 4 CO 5
VI	Managing and	Strategizing Green Initiatives, Implementation of Green	5	CO 1

regulating green IT	IT, Communication and Social Media The Regulatory Environment and IT Manufacturers, Nonregulatory Government Initiatives, Industry Associations and Standards Bodies, Green Building Standards, Social Movements and Greenpeace.	CO 5 CO 6
	Self learning Topics: Information Assurance, Green Data Centers, Case Study: Managing Green IT	

- 1. San Murugesan, G. R. Gangadharan, Harnessing Green IT, WILEY 1st Edition-2013
- 2. Mohammad Dastbaz Colin Pattinson Babak Akhgar, Green Information Technology A Sustainable Approach, Elsevier 2015
- 3. Reinhold, Carol Baroudi, and Jeffrey HillGreen IT for Dummies, Wiley 2009

References:

- 1. Mark O'Neil, Green IT for Sustainable Business Practice: An ISEB Foundation Guide, BCS
- 2. Jae H. Kim, Myung J. Lee Green IT: Technologies and Applications, Springer, ISBN: 978-3-642-22178-1
- 3. Elizabeth Rogers, Thomas M. Kostigen The Green Book: The Everyday Guide to Saving the Planet One Simple Step at a Time, Springer

Assessment:

Internal Assessment (IA) for 20 marks:

• IA will consist of Two Compulsory Internal Assessment Tests. Approximately 40% to 50% of syllabus content must be covered in First IA Test and remaining 40% to 50% of syllabus content must be covered in Second IA Test

> Question paper format

- Question Paper will comprise of a total of six questions each carrying 20 marksQ.1 will be compulsory and should cover maximum contents of the syllabus
- Remaining questions will be mixed in nature (part (a) and part (b) of each question must be from different modules. For example, if Q.2 has part (a) from Module 3 then part (b) must be from any other Module randomly selected from all the modules)
- A total of **four questions** need to be answered

Course Code	Course Name	Teaching Scheme (Contact Hours)		Cı	edits Assign	ed
		Theory	Practical	Theory	Practical	Total
ITDO6014	Ethical Hacking and Forensics	03		03		03

					Examin	ation Sch	neme		
Course	Course Course		Theory Marks					(
Code	Name	Inte	ernal asse	essment	End	Term	Practical	Practical Oral	Total
		Test1	Test 2	Avg.	Sem. Exam	Work	Tracucai	Orai	Total
ITDO6014	Ethical								,
	Hacking and Forensics	20	20	20	80				100

Course Objectives:

Sr. No.	Course Objectives
The cour	se aims:
1	To understand the concept of cybercrime and principles behind ethical hacking.
2	To explore the fundamentals of digital forensics, digital evidence and incident response.
3	To learn the tools and techniques required for computer forensics.
4	To understand the network attacks and tools and techniques required to perform network forensics.
5	To learn how to investigate attacks on mobile platforms.
6	To generate a forensics report after investigation.

Course Outcomes:

Sr. No.	Course Outcomes	Cognitive levels of attainment as per Bloom's Taxonomy
On succes	sful completion, of course, learner/student will be able to:	
1	Define the concept of ethical hacking.	L1
2	Recognize the need of digital forensics and define the concept of digital	L1,L2
	evidence and incident response.	
3	Apply the knowledge of computer forensics using different tools and	L1,L2,L3
	techniques.	
4	Detect the network attacks and analyze the evidence.	L1, L2,L3,L4
5	Apply the knowledge of computer forensics using different tools and	L1,L2,L3
	techniques.	
6	List the method to generate legal evidence and supporting investigation	L1,L2
	reports	

Prerequisite: Computer Networks, Computer Network Security

Sr. No.	Module	Detailed Content		CO Mapping
0	Prerequisite	Computer Networks, Computer Network Security	01	
I	Cybercrime and Ethical Hacking	Introduction to Cybercrime, Types of Cybercrime, Classification of Cybercriminals, Role of computer in Cybercrime, Prevention of Cybercrime. Ethical Hacking, Goals of Ethical Hacking, Phases of Ethical Hacking, Difference between Hackers, Crackers and Phreakers, Rules of Ethical Hacking. Self Learning Topics: exploring various online hacking tools for Reconnaissance and scanning Phase.	06	CO1
II	Digital Forensics Fundamentals	Introduction to Digital Forensics, Need and Objectives of Digital Forensics, Types of Digital Forensics, Process of Digital Forensics, Benefits of Digital Forensics, Chain of Custody, Anti Forensics. Digital Evidence and its Types, Rules of Digital Evidences. Incident Response, Methodology of Incident Response, Roles of CSIRT in handling incident. Self Learning Topics: Pre Incident preparation and Incident Response process	06	CO2
III	Computer Forensics	Introduction to Computer Forensics, Evidence collection (Disk, Memory, Registry, Logs etc), Evidence Acquisition, Analysis and Examination(Window, Linux, Email, Web, Malware), Challenges in Computer Forensics, Tools used in Computer Forensics. Self Learning Topics: Open source tool for Data collection & analysis in windows or Unix	08	CO3
IV	Network Forensics	Introduction, Evidence Collection and Acquisition (Wired and Wireless), Analysis of network evidences(IDS, Router,), Challenges in network forensics, Tools used in network forensics. Self Learning Topics: IDS types and role of IDS in attack prevention	08	CO4
V	Mobile Forensics	Introduction, Evidence Collection and Acquisition, Analysis of Evidences, Challenges in mobile forensics, Tools used in mobile forensics Self Learning Topics: Tools / Techniques used in mobile forensics	06	CO5
VI	Report Generation	Goals of Report, Layout of an Investigative Report, Guidelines for Writing a Report, sample for writing a forensic report. Self Learning Topics: For an incident write a forensic report.	04	CO6

- **1.** John Sammons, "The Basics of Digital Forensics: The Premier for Getting Started in Digital Forensics", 2nd Edition, Syngress, 2015.
- **2.** Nilakshi Jain, Dhananjay Kalbande, "Digital Forensic: The fascinating world of Digital Evidences" Wiley India Pvt Ltd 2017.
- **3.** Jason Luttgens, Matthew Pepe, Kevin Mandia, "Incident Response and computer forensics", 3rd Edition Tata McGraw Hill, 2014.

References:

- 1. Sangita Chaudhuri, Madhumita Chatterjee, "Digital Forensics", Staredu, 2019.
- **2.** Bill Nelson, Amelia Phillips, Christopher Steuart, "Guide to Computer Forensics and Investigations" Cengage Learning, 2014.
- **3.** Debra Littlejohn Shinder Michael Cross "Scene of the Cybercrime: Computer Forensics Handbook", 2nd Edition Syngress Publishing, Inc.2008.

Assessment:

Internal Assessment (IA) for 20 marks:

• IA will consist of Two Compulsory Internal Assessment Tests. Approximately 40% to 50% of syllabus content must be covered in First IA Test and remaining 40% to 50% of syllabus content must be covered in Second IA Test

> Question paper format

- Question Paper will comprise of a total of six questions each carrying 20 marksQ.1 will be compulsory and should cover maximum contents of the syllabus
- Remaining questions will be mixed in nature (part (a) and part (b) of each question must be from different modules. For example, if Q.2 has part (a) from Module 3 then part (b) must be from any other Module randomly selected from all the modules)
- A total of **four questions** need to be answered

